WAITOMO DISTRICT COUNCIL

AUDIT AND RISK COMMITTEE

MINUTES OF A MEETING OF THE WAITOMO DISTRICT COUNCIL AUDIT AND RISK COMMITTEE HELD IN THE COUNCIL CHAMBERS, QUEEN STREET, TE KUITI ON WEDNESDAY 22 FEBRUARY 2023 AT 9.00AM

PRESENT:Independent Chairperson Bruce Robertson (via Zoom); Mayor John
Robertson; Deputy Mayor Allan Goddard, Councillor Gavin Todd;
Councillor Janene New; Councillor Janette Osborne and Councillor Dan
Tasker

IN ATTENDANCE: Miles O'Connor (Bancorp Treasury Services Limited)

Chief Executive, Ben Smit; Manager – Governance Support, Michelle Higgie; General Manager – Business Support, Alister Duncan; General Manager – Community Services, Helen Beever; General Manager – Infrastructure Services, Shyamal Ram; General Manager – Strategy and Environment, Alex Bell and Manager – Strategy and Policy, Charmaine Ellery

Noting that this is the first meeting of the Committee following the 2022 Elections, Mayor Robertson introduced the new elected members and Independent Chairperson Bruce Robertson.

1. Apology

Resolution

The apology from Councillor Manawaiti be received and leave of absence granted.

Robertson/New Carried

2. Declaration of Member Conflicts of Interest

Members declared interests/conflicts of interest in respect to the Agenda as set out below:

Item(s) of Business on the Order Paper	Member and Reason for Declaration	Type of Conflict Financial / Non- Financial / Conflict of Roles / Pre-Determination
Item 7 - Insurance Update Report for the Insurance Year to 31 October 2023	Cr Osborne • A family member is an employee of AON Insurance	Non-Financial

3. Mastercard Expenditure Report (September 2022 to January 2023)

The Committee considered a business paper presenting for the Committee's information and consideration, details of expenditure incurred via Waitomo District Council issued Corporate Mastercard.

The Manager – Governance Support expanded verbally and answered members questions.

The Independent Chair recommended the introduction of Guidelines rather than establishing a new Policy.

Miles O'Connor (Bancorp Treasury Services Limited) entered the meeting at 9.15am.

Resolution

- 1 The Mastercard Expenditure Report for the period (September 2022 to January 2023) 2022 be received.
- 2 A set of Guidelines for the booking of accommodation for elected members and staff be developed for the organisation.

New/Tasker Carried

4. Insurance Update Report for the Insurance Year to 31 October 2023

The Committee considered a business paper providing a brief to the Committee on Council's 2022/23 insurance arrangements.

The General Manager – Business Support expanded verbally on the business paper and answered Members' questions.

Resolution

The business paper on the Insurance Update Report for the Insurance Year to 31 October 2023 be received.

Goddard/Todd Carried

5. Treasury Report for the period ended 31 December 2022

The Committee considered a business paper providing an update on debt position and compliance with borrowing limits for the period ending 31 December 2022.

Miles gave a PowerPoint Presentation and expanded verbally on the business paper and answered Members' questions.

Resolution

- 1 The business paper on Treasury Report for period ended 31 December 2022 be received.
- 2 The Committee noted the Policy breach in terms of fixed versus floating rates and look forward to receiving further advice in respect to this position.

Robertson/Tasker Carried

Miles O'Connor (Bancorp Treasury Services Limited) left the meeting at 10.06am.

The General Manager – Strategy and Environment, General Manager – Community Services and General Manager – Infrastructure Services entered the meeting ta 10.08am.

6. Progress Report: Key Performance Indicators - period ended 31 December 2022

The Committee considered a business paper providing an update on delivery performance on non-financials for the period ending 31 December 2022.

The Manager – Strategy and Policy and General Managers expanded verbally on the business paper and answered Members' questions.

Resolution

The Progress Report: Key Performance Indicators for the period ended 31 December 2022 be received.

Todd/New Carried

The General Manager – Strategy and Environment and Manager – Strategy and Policy left the meeting at 10.35am.

The meeting adjourned for morning tea at 10.35am and reconvened at 10.50am

7. Progress Report: Risk Management – Monitoring and Reporting

The Committee considered a business paper informing of progress in respect to the implementation of the Risk Management Framework.

The General Manager – Business Support expanded verbally on the business paper and answered Members' questions.

The Independent Chair undertook to liaise with the Chief Executive and General Manager – Business Support to prepare a plan for progressing risk management considerations.

Resolution

The business paper on Progress Report: Risk Management – Monitoring and Reporting be received.

J Robertson/New Carried

The General Manager – Business Support left the meeting at 11.30am.

8. Progress Report: Health and Safety

The Committee considered a business paper providing a brief on Waitomo District Council's health and safety performance.

The General Manager – Community Services expanded verbally on the business paper and answered Members' questions.

Resolution

The Progress Report: Health and Safety be received.

New/Tasker Carried

9. Progress Report: Procurement Summary Schedule (October 2022 – December 2022)

The Committee considered a business paper presenting a summary of the procurements made in the period July to October 2022 to December 2022 in accordance with Waitomo District Council's Procurement Policy.

The General Manager – Infrastructure Services expanded verbally on the business paper and answered Members' questions.

Resolution

The Progress Report: Procurement Summary Schedule (October 2022 to December 2022) be received.

Robertson/Tasker Carried

10. Progress Report: WDC Resource Consents – Compliance Monitoring

The Committee considered a business paper providing a brief on compliance reporting against Resource Consent conditions, due during the fourth quarter of 2021/22.

The General Manager – Infrastructure Services and Chief Executive expanded verbally on the business paper and answered Members' questions.

Resolution

The Progress Report: WDC Resource Consents – Compliance Monitoring be received.

New/Goddard Carried

There being no further business the meeting closed at 11.55am

Dated this day of 2023

BRUCE ROBERTSON INDEPENDENT CHAIRPERSON



5

Purpose of Report

1.1 The purpose of this business paper is to present for the Committee's information and consideration, details of expenditure incurred via WDC issued Corporate Mastercard.

Commentary

2.1 Introduction

- 2.2 In today's technological climate, the use of credit cards is an everyday norm. The issue of WDC Corporate Mastercards is also deemed a prudent and sometimes necessary form of currency.
- 2.3 Many purchases can be made online with discounts not applicable through other purchasing avenues, necessitating the use of a credit card. In other circumstances the only purchase method available is online. Online purchases also significantly reduce staff time in making purchases.
- 2.4 From time to time WDC's Senior Management Team incur work related expenses where the use of a WDC corporate credit card is the most expedient method of payment. The use of corporate credit cards avoids time consuming processes for arranging pre-purchase cheques, petty cash or making payment personally and claiming back the expense after the fact.

2.5 Acknowledgement of Risk

- 2.6 However, it is also acknowledged that as with dealing with any type of cash equivalent, there is always a risk.
- 2.7 To mitigate the level of risk in WDC employees utilising credit cards, WDC has an implemented Credit Card Policy.

2.8 Policy

- 2.9 A summary of the Policy is as follows:
 - Provides guidance on the use of a WDC Corporate Credit Card
 - Limits approval of the issue of any credit card to the Chief Executive
 - Requires a bi-annual review of both Cardholders and the Policy
 - Details what is valid expenditure and what is not
 - Makes an allowance for exceptional circumstances
 - Requires all credit card purchases (both online and telephone) to reflect good security practice, to meet the criteria of WDC's Procurement Policy and comply with authorized Financial Delegations.
 - Requires reimbursement of any unauthorized expenditure.
 - Details the procedure for documenting monthly statements, monitoring by the Chief Executive and the approval (sign-off) of expenditure.
 - Details card "limits" and the process for dealing with lost or stolen cards

2.10 **Presentation of Expenditure Details**

2.11 Copies of the monthly "Mastercard Statement Authorisation Forms" are presented to each Audit and Risk Committee Meeting.

6

- 2.12 Copies of the supporting invoices/receipts are not included in any Agendas, however should a Committee Member wish to view any of this supporting information, that information can be made available by arrangement.
- 2.13 The publishing of credit card expenditure in Committee Agendas has also reduced requests made under the Local Government Official Information and Meetings Act for this information.

Suggested Resolution

The Mastercard Expenditure Report for the period February 2023 to June 2023 be received.

MICHELLE HIGGIE MANAGER – GOVERNANCE SUPPORT

Attachments: Mastercard Authorisation Forms: February 2023 to June 2023





RECEIVED

0 6 MAR 2023

7

WAITOMO DISTRICT COUNCIL Westpac Cards Services 53 Galway Street Auckland 1010 Phone: 0800 888 111 From overseas: +64 9 914 8026

GST NO. 93 259 688



27 February 2023

THE DIRECTOR WAITOMO DISTRICT COUNCIL P O BOX 404 TE KUITI 3941

Business Mastercard®

Account summary

Facility Number:	0030 1565 8499
Total Cardholder Limit:	\$20,000.00
Total Cardholder Net Balance:	\$6,760.71
Total Interest and Fees:	\$0.00

Statement period: 30/01/2023 to 27/02/2023

Consolidated summary

CARDHOLDER NAME	ACCOUNT NUMBER	LIMIT \$	BALANCE \$
Ms M D Higgie	0030 2936 5933	10,000	3,883.72
Mrs H M Beever	0030 3956 2081	5,000	1,189.97
Mr A M Duncan	0030 6052 5296	5,000	1,687.02
	TOTALS	\$20,000	\$6,760.71

Direct Debit payment

We advise that \$6,760.71 will be directly charged to your account 03-0449-0070201-00 on 20 March 2023, please note this transaction for your records.

Mastercard is a registered trademark and the circles design is a trademark of Mastercard International Incorporated.

Westpac Business Mastercard Conditions of Use and applicable fees apply. See westpac.co.nz/business/products-services/credit-cards/ business-mastercard/ for details.

Mastercard Statemen⁸Authorisation Form

Name:	Michelle Higgie		
Position:	Manager – Governance Support		
Statement Date:	27 / 02 / 23		
Creditor:	Waka Kotahi NZ Transport Agency		
Date:	3 February 2023		
	\$796.60 (breakdown below)		
Amount:	\$384.80		
GL Code:	820 27 765		
Expenditure:	5,000km RUC for WDC Fleet Vehicle (Rego KBU338)		
	Building Control Officer		
Amount:	\$384.80		
GL Code:	\$384.80 820 27 769		
Expenditure:	5,000km RUC for WDC Fleet Vehicle (Rego KBU342)		
	Treatment Plant Technician		
Creditor:	Waka Kotahi NZ Transport Agency		
Date:	7 February 2023		
Amount: GL Code:	\$384.80 820 27 742		
	5,000km RUC for Fleet Vehicle (Rego LHC172)		
Expenditure Details:	Treatment Plant Technician		
Creditor:	Air New Zealand		
Date:	9 February 2023		
Amount:	\$1,161.20		
GL Code:	\$580.60 to GL 111 42 712 and \$580.60 to GL 817 38 700		
Expenditure Details:	Return Airfares: Mayor and Chief Executive attendance at LGNZ Rural and Provincial Sector Meeting in Wellington on 2 and 3 March 2023		
Creditor:	Waka Kotahi NZ Transport Agency		
Date:	15 February 2023		
	\$796.60 (breakdown below)		
Amount:	\$384.80		
GL Code:	820 27 744		
Expenditure:	5,000km RUC for WDC Fleet Vehicle (Rego LHY96)		
	Parks and Facilities Operator		
Amount:	\$384.80		
GL Code:	820 27 743		
Expenditure:	5,000km RUC for WDC Fleet Vehicle (Rego LHC173)		
	Building Control Officer		
Creditor:	Waka Kotahi NZ Transport Agency (Licensys NZ Holdings Auckland NZL)		
Date: Amount:	22 February 2023 \$33.72		
GL Code:	\$33.72 820 27 784		
Expenditure Details:	Supplementary Registration Plate (Rego PSA157)		
Creditor:	Waka Kotahi NZ Transport Agency		
Date:	23 February 2023		
Amount:	\$764.80		
GL Code:	820 27 753		
Expenditure Details:	10,000km RUC for Fleet Vehicle (Rego MGA225) Team Leader, Internal Services		
I certify that:1I have attached the nece2The account is payable.3The debt incurred is work	ssary supplementary docket or receipt.		
Signature of Manager	Authorised by Chief Executive: Authorised by Mayor:		
Governance, Support	Autionsed by other Executive. Autionsed by Mayor.		
Mahar	a Bohn John Malimite		
Date: 23 March 2023	Date: 23 March 2023 Date: 23 March 2023		

.

Name:	Helen Beever			
Position: General Manager – Com		nmunity Services		
Statement Date:	27 / 02 / 23			
Creditor:	BP 2GO Te Kuiti			
Date:	29/01/2023 @ 12.08am			
Amount:	\$180.70			
GL Code:	52240805 (Localised Eve	ent Costs)		
Expenditure Details:	EOC Food & Drink			
Creditor:	BP 2GO Te Kuiti			
Date: 29/01/2023 @ 4.20am				
Amount:	\$57.80			
GL Code:	52240805 (Localised Eve	ent Costs)		
Expenditure Details:	EOC Coffee			
Creditor:	BP 2GO Te Kuiti			
Date:	29/01/2023 @10.17am			
Amount:	\$26.50	ant Costo)		
GL Code:	52240805 (Localised Eve EOC Coffee			
Expenditure Details:				
Creditor: Date:	BP 2GO Te Kuiti 29/01/2023 @ 4.45pm			
Amount:	\$53.00			
GL Code:	52240805 (Localised Eve	ent Costs)		
Expenditure Details:	EOC Coffee			
Creditor:	BP 2GO Te Kuiti			
Date:	30/01/2023 @ 9.24am			
Amount:	\$53.70			
GL Code:	52240805 (Localised Eve	ent Costs)		
Expenditure Details:	EOC Coffee			
Creditor:	BP 2GO Te Kuiti			
Date:	30/01/2023 @ 9.24am			
Amount:	\$42.40			
GL Code:	52240805 (Localised Eve	ent Costs)		
Expenditure Details:	EOC Coffee			
Creditor:	Bosco Café			
Date:	30/01/2023 @ 12.34pm			
Amount: GL Code:	\$74.40 52240805 (Localised Eve	net Costs)		
Expenditure Details:	EOC Food (Lunch)			
Creditor:	New World Te Kuiti			
Date:	30/01/2023 @ 12.44pm			
Amount:	\$22.69			
GL Code:	52240805 (Localised Eve	ent Costs)		
Expenditure Details:	EOC Food (Lunch)	·		
Creditor:	E C Attwood Ltd			
Date:	3 February 2023			
Amount:	\$557.98			
GL Code:	432 40 703			
Expenditure Details:	Scotch Paper Tape for m Centre.	arking of Playing Courts at the Gallagher Recreation		
I certify that:				
	ary supplementary docket	or receipt.		
2 The account is payable.				
3 The debt incurred is work r	elated.			
 4 That any private component is identified and the amount has been reimbursed as follows: 				
Signature of GM – Communit		Authorised by Chief Executive:		
& Been	ABeen Behul			
Date: 7 March 2023		Date: 23 March 2023		

.

Name:	Alister Duncan	
Position: General Manager – E		Business Support
Statement Date:	27 / 02 / 23	
Creditor:	Vimeo	
Date:	13 February 2023	
Amount:	1,687.02 NZD (\$1,0	035 USD) + Currency Fee \$41.31 NZD
GL Code:	816 21 700 IT Costs	
Expenditure:	Vimeo Premium Subs	scription
	Note: Vimeo is a vide	eo hosting, sharing, and services platform.
I certify that:		
1 I have attached the necess	ary supplementary dock	ket or receipt.
2 The account is payable.		
3 The debt incurred is work re	elated.	
4 That any private componen	t is identified and the a	mount has been reimbursed as follows:
Signature of GM – Business S	Support	Authorised by Chief Executive:
p.a.		Bohn
Date: 23 March 2023		Date: 23 March 2023

•



RECEIVED

CONSOLIDATED STATEMENT TAX INVOICE GST NO. 93 259 688

0 3 APR 2023 WAITOMO DISTRICT

27 March 2023

THE DIRECTOR WAITOMO DISTRICT COUNCIL P O BOX 404 TE KUITI 3941 Westpac Cards Services 53 Galway Street Auckland 1010 Phone: 0800 888 111 From overseas: +64 9 914 8026



Business Mastercard®

Account summary

Facility Number:	0030 1565 8499
Total Cardholder Limit:	\$30,000.00
Total Cardholder Net Balance:	\$6,585.61
Total Interest and Fees:	\$0.00

Statement period: 28/02/2023 to 27/03/2023

Consolidated summary

CARDHOLDER NAME	ACCOUNT NUMBER	ACCOUNT NUMBER LIMIT \$		
Ms M D Higgie	0030 2936 5933	10,000	4,677.80	
Mrs H M Beever	0030 3956 2081	5,000	0.00	
Mr A M Duncan	0030 6052 5296	5,000	0.00	
Mr B E Smit	0030 6638 4672	5,000	1,557.81	
Mr S C Ram	0030 6674 8769	5,000	350.00	
	TOTALS	\$30,000	\$6,585.61	

Direct Debit payment

We advise that \$6,585.61 will be directly charged to your account 03-0449-0070201-00 on 20 April 2023, please note this transaction for your records.

Mastercard is a registered trademark and the circles design is a trademark of Mastercard International Incorporated.

Westpac Business Mastercard Conditions of Use and applicable fees apply. See westpac.co.nz/business/products-services/credit-cards/ business-mastercard/ for details.

Na	ne:	Michelle Higgie			
Pos	sition:	Manager – Governance Support			
Sta	tement Date:	27 / 03 / 23			
(1)	Creditor:	BP New Zealand			
	Date:	27 February 2023			
	Amount:	\$200.00			
	GL Code:	111 40 551			
	Expenditure:	2x \$100 Fuel Gift Cards One for each of the Mayor's two TUIA Rangatahi Representatives			
(2)	Creditor:	Waka Kotahi NZ Transport Agency			
Da	te:	27 February 2023			
	1	\$1,149.60 (breakdown below)			
Am	ount:	\$764.80			
GL	Code:	820 27 772			
	penditure:	10,000km RUC for Fleet Vehicle (Rego NHZ59)			
		Programme Lead - Roading			
Am	iount:	\$384.80			
GL	Code:	820 27 777			
Ex	penditure:	5,000km RUC for Fleet Vehicle (Rego NLD334) Team Leader - Treatment Plant Operations			
(3)	Creditor:	Rubbertree			
	Date:	2 March 2023			
	Amount:	\$842.40			
	GL Code:	820 27 792 - \$421.20 820 27 793 - \$421.20			
	Expenditure:	Rubber Mats and Boot liners for new Fleet Vehicles (Rego PFN108 and PFN109)			
(4)	Creditor:	Air New Zealand			
	Date:	2 March 2023			
	Amount:	\$737.60			
	GL Code:	817 38 700			
	Expenditure:	Return Airfare for Treatment Plant Technician to attend Water Course in Wellington. 12- 16 March			
(5)	Creditor:	Waka Kotahi NZ Transport Agency			
Dat	e:	2 March 2023			
		\$499.60 (breakdown below)			
Am	ount:	\$249.80			
GL	Code:	820 27 741			
Expenditure:		5,000km RUC for Fleet Vehicle (Rego LHC171) Treatment Plant Operator			
Am	ount:	\$249.80			
GL	Code:	820 27 748			
Exp	penditure:	5,000 RUC for Fleet Vehicle (LPS822) Parks and Facilities Operator			

13

(6)	Creditor:	Foreshore	Motor Lodge	
	Date:	2 March 20	023	
	Amount:	\$700.00		
	GL Code:	817 38 700)	
	Expenditure:	Accommoo Wellington	lation – Treatment Plant Technicia . 12-16 March.	n attendance at Water Course in
(7)	Creditor:	Waka Kota	hi NZ Transport Agency	
	Date:	13 March 2	2023	-
	Amount:	\$494.80		
	GL Code:	820 27 791		
	Expenditure:		RUC for Fleet Vehicle (NJS791) ler - Building Services	
(8)	Creditor:	Waka Kota	hi NZ Transport Agency	
	Date:	22 March 2		
	Amount:	\$53.80		
	GL Code:	820 27 769		
	Expenditure:		UC for Fleet Vehicle (KBU342) Plant Technician	
1 2 3	The account is pay The debt incurred is	able. s work relate	upplementary docket or receipt. d. dentified and the amount has bee	n reimbursed as follows:
	ature of		Authorised by	Authorised by
Man	ager – Governanc	e Support	Chief Executive:	Mayor:
/	Ag Aligie		Bohn	John Month
Date	: 20 April 2023		Date: 21 April 2023	Date: 21 April 2023

Nam	ne:	Ben Smit			
Position: Chief Ex		Chief Executive	cecutive		
Stat	tement Date:	27 / 03 / 23	Water Carlo Carlo		
(1)	Creditor:	Kahoot			
	Date:	17 March 2023			
	Amount:	\$1,557.81			
	GL Code:	816 21 700			
	Expenditure: Appual Subscription - Kabootl 360 Pro for Microsoft Teams				
1 1		Annual Subscription - Kahoot! 360 Pro fo e necessary supplementary docket or receipt			
1 2 - 3 - 4 -	tify that: I have attached the The account is pay The debt incurred i That any private co	e necessary supplementary docket or receipt able. s work related. omponent is identified and the amount has be	en reimbursed as follows:		
1 2 - 3 - 4 - Sign	tify that: I have attached the The account is pay The debt incurred i That any private co nature of	e necessary supplementary docket or receipt able. s work related. omponent is identified and the amount has be Authorised by	en reimbursed as follows: Authorised by		
1 2 - 3 - 4 - Sign	tify that: I have attached the The account is pay The debt incurred i That any private co	e necessary supplementary docket or receipt able. s work related. omponent is identified and the amount has be	en reimbursed as follows:		

	ne: sition: tement Date:	Shyamal Ram General Manager – Infra 27 / 03 / 23	astructure Services		
(1)	Creditor: Date: Amount:	The Avenue 12 March 2023 \$250.00			
	GL Code: Expenditure:	12051950 General Manager – Infras 3WT Meetings in Whangan	tructure Services - Accommodation whilst attending ui		
(2)	Creditor:	BP 2GO Te Kuiti			
	Date:	23 March 2023			
	Amount:	\$100.00			
	GL Code:	62244761			
	Expenditure:	Fuel gift voucher for Community Volunteer for emptying bins at Kara Park, Piopio			
1 2 3 4	The account is paya The debt incurred is That any private cor	work related. nponent is identified and the a	mount has been reimbursed as follows:		
-	nature of		horised by		
GM	- Infrastructure Se	rvices Chi	ef Executive:		
Date	e: 21 April 2023	Date	e: 21 April 2023		





0.4. MAY 2023

WAITOMO DISTRICT COUNCIL CONSOLIDATED STATEMENT

TAX INVOICE GST NO. 93 259 688

27 April 2023

THE DIRECTOR WAITOMO DISTRICT COUNCIL P O BOX 404 TE KUITI 3941 Westpac Cards Services 53 Galway Street Auckland 1010 Phone: 0800 888 111 From overseas: +64 9 914 8026



Business Mastercard®

Account summary

Facility Number:	0030 1565 8499
Total Cardholder Limit:	\$20,000.00
Total Cardholder Net Balance:	\$5,080.92
Total Interest and Fees:	\$0.00

Statement period: 28/03/2023 to 27/04/2023

Consolidated summary

CARDHOLDER NAME	ACCOUNT NUMBER	LIMIT \$	BALANCE \$
Ms M D Higgie	0030 2936 5933	10,000	1,762.17
Mr B E Smit	0030 6638 4672	5,000	0.00
Mr S C Ram	0030 6674 8769	5,000	3,318.75
	TOTALS	\$20,000	\$5,080.92

Direct Debit payment

We advise that \$5,080.92 will be directly charged to your account 03-0449-0070201-00 on 20 May 2023, please note this transaction for your records.

Mastercard is a registered trademark and the circles design is a trademark of Mastercard International Incorporated.

Westpac Business Mastercard Conditions of Use and applicable fees apply. See westpac.co.nz/business/products-services/credit-cards/ business-mastercard/ for details.

Manager -			
27 March 20 \$494.80 820 27 778	arch 2023 80		
29 March 20 \$32.48 820 27 805	820 27 805		
5 April 2023 \$810.89 820 27 788 e: Heavy Duty	Rubber Tree Limited 5 April 2023 \$810.89 820 27 788 - \$270.30 820 27 789 - \$270.30 820 Uty Rubber Floor Mats and Boot Liners for new WDC Fleet Vehicles		
13 April 202 \$200.00 111 40 551			
14 April 202 \$53.80 820 27 763	820 27 763		
Expenditure:1,000km RUC for Fleet Vehicle (JMA8) - Pool Vehicle(6)Creditor:Active Safety NZ LtdDate:18 April 2023Amount:\$170.20GL Code:820 27 791 - \$85.10 and 820 27 792 - \$85.10Expenditure:2x LED Magnetic Beacon Lights for new WDC Fleet Vehicles Regos PTN37 and PTN38			
I certify that: 1 I have attached the necessary supplementary docket or receipt. 2 The account is payable. 3 The debt incurred is work related. 4 That any private component is identified and the amount has been reimbursed as follows: Signature of Manager – Governance Support Authorised by Chief Executive: Waw Wayor:			
	e: 27 / 04 / 2 Waka Kotah 27 March 20 \$494.80 820 27 778 re: 10,000km R Waka Kotah 29 March 20 \$32.48 820 27 805 re: New Rego f Rubber Tree 5 April 2023 \$810.89 820 27 788 re: Heavy Duty Regos PTN3 BP New Zea 13 April 202 \$200.00 111 40 551 re: 2x \$100 Gift Waka Kotah 14 April 202 \$53.80 820 27 763 re: 1,000km RL Active Safet 18 April 202 \$53.80 820 27 791 re: 2x LED Mag Regos PTN3	Waka Kotahi NZ Transport Agency 27 March 2023 \$494.80 820 27 778 e: 10,000km RUC for Fleet Vehicle (NMK783) - Was Waka Kotahi NZ Transport Agency 29 March 2023 \$32.48 820 27 805 e: New Rego for Abel Concrete Mixer (65G19) Rubber Tree Limited 5 April 2023 \$810.89 820 27 788 - \$270.30 820 27 789 - \$270.30 8 820 27 788 - \$270.30 820 27 789 - \$270.30 8 820 27 788 - \$270.30 820 27 789 - \$270.30 9 820 27 788 - \$270.30 820 27 789 - \$270.30 9 820 20 27 788 - \$270.30 820 27 789 - \$270.30 8 820 27 788 - \$270.30 820 27 789 - \$270.30 9 820 20 7 781 - \$203 \$200.00 111 40 551 9 223 \$53.80 820 27 763 9 9 28 X 100 Gift Vouchers for the Mayors TUIA Range Waka Kotahi NZ Transport Agency 14 April 2023 \$53.80 820 27 763 9 9 20 27 791 - \$85.10 and 820 27 792 - \$85.10	

Nan	Name: Shyamal Ram				
Pos	· · · · · · · · · · · · · · · · · · ·		Infrastructure Services		
Stat	Statement Date: 27 / 04 / 23				
(1)	Creditor:	Novus Glass Te Awam	Novus Glass Te Awamutu		
	Date:	6 April 2023	6 April 2023		
	Amount:	\$3,107.95			
	GL Code:	820 27 781			
	Expenditure:	New Windscreen for F General Manager - Infr			
(2)	Creditor:	37 The Landing Motel	(Whakatane)		
	Date:	20 April 2023			
	Amount:	\$172.80			
	GL Code:	120 51 950			
	Expenditure:	Accommodation whilst General Manager – Inf	attending 3WT Meeting rastructure Services		
(3)	Creditor:	Subway Tauranga			
	Date:	21 April 2023			
	Amount:	\$18.00	\$18.00		
	GL Code:	120 51 950			
	Expenditure:	Lunch after attending LTT Entity B Meeting in BOP General Manager – Infrastructure Services			
(4)	Creditor:	NZTA - Toll Road			
	Date:	21 April 2023			
	Amount:	\$20.00			
	GL Code:	820 27 781			
	Expenditure:	Toll Road used (Fleet General Manager – Inf			
1 2 3	 I certify that: 1 I have attached the necessary supplementary docket or receipt. 2 The account is payable. 3 The debt incurred is work related. 				
	nature of		Authorised by		
GM	 Infrastructure Se 	ervices	Chief Executive:		
C	StRam		Bhu		
Date	e: 6 June 2023		Date: 8 June 2023		



CONSOLIDATED STATEMENT

RECEIVED

A6705819

0 2 JUN 2023

WAITOMO DISTRICT COUNCIL TAX INVOICE GST NO. 93 259 688

Westpac Cards Services 53 Galway Street Auckland 1010 Phone: 0800 888 111 From overseas: +64 9 914 8026



27 May 2023

THE DIRECTOR WAITOMO DISTRICT COUNCIL P O BOX 404 TE KUITI 3941

Business Mastercard®

Account summary

Facility Number:	0030 1565 8499
Total Cardholder Limit:	\$30,000.00
Total Cardholder Net Balance:	\$5,003.92
Total Interest and Fees:	\$0.00

Statement period: 28/04/2023 to 27/05/2023

Consolidated summary

CARDHOLDER NAME	ACCOUNT NUMBER	LIMIT \$	BALANCE \$
Ms M D Higgie	0030 2936 5933	10,000	2,696.01
Mrs H M Beever	0030 3956 2081	5,000	2,696.01
Mr A M Duncan	0030 6052 5296	5,000	1,034.69
Mr A M Bell	0030 6627 0319	5,000	1,102.52
Mr S C Ram	0030 6674 8769	5,000	80.72
	TOTALS	\$30,000	\$5,003.92

Direct Debit payment

We advise that \$5,003.92 will be directly charged to your account 03-0449-0070201-00 on 20 June 2023, please note this transaction for your records.

Mastercard is a registered trademark and the circles design is a trademark of Mastercard International Incorporated.

Westpac Business Mastercard Conditions of Use and applicable fees apply. See westpac.co.nz/business/products-services/credit-cards/ business-mastercard/ for details.

Nar	ne:	Michelle Higgie				
Position:		Manager – Governance Support				
Sta	tement Date:	27 / 05 / 23				
(1)	Creditor:	Waka Kotahi NZ Transport Agency				
Date:		1 May 2023				
		\$857.00 (breakdown as follows)				
Amount:		\$53.80				
	GL Code:	820 27 765				
	Expenditure:	1,000km RUC for Fleet Vehicle (KBU338) Building Control Team				
	Amount:	\$53.80				
	GL Code:	820 27 763				
	Expenditure:	1,000km RUC for Fleet Vehicle (JMA8) Building Control Team				
	Amount:	\$249.80				
	GL Code:	820 27 733				
	Expenditure:	5,000km RUC for Fleet Vehicle (JDQ986) Property and Facilities Team				
	Amount:	\$249.80				
GL Code: Expenditure: Amount:		820 27 747 5,000km RUC for Fleet Vehicle (LPS811) Water Services \$249.80				
					GL Code:	820 27 773
					Expenditure:	5,000km RUC for Fleet Vehicle (NKG330) Water Services
(2)	Creditor:	VTNZ				
	Date:	3 May 2023				
	Amount:	\$46.41				
	GL Code:	820 27 805				
	Expenditure:	Deregistration of trailers E112U, E111U, E110U, C312E, A7MNA				
(3)	Creditor:	Waka Kotahi NZ Transport Agency				
	Date:	11 May 2023				
	Amount:	\$249.80				
	GL Code:	82027751				
	Expenditure:	5,000km RUC for Fleet Vehicle (LMZ559) - Building Team				
(4)	Creditor:	Air New Zealand				
	Date:	12 May 2023				
	Amount:	\$1,043.20				
	GL Code:	111 42 700				
	Expenditure:	Airfares: Hamilton - Christchurch Return for Mayor and Chief Executive attendance at 2023 LGNZ AGM and Conference				

21

(5)	Creditor:	Waka Kotah	Waka Kotahi NZ Transport Agency			
	Date:	19 May 202	19 May 2023			
	Amount:	\$249.80	\$249.80			
	GL Code:	82027752				
	Expenditure:	5,000km RL	IC for Fleet Vehicle (MGA224) ISU Ser	vices		
(6)	Creditor:	Waka Kotah	i NZ Transport Agency			
	Date:	25 May 202	3			
	Amount:	\$249.80				
	GL Code:	82027777	82027777			
	Expenditure:	5,000km RUC for Fleet Vehicle (NLD334) ISU Services				
I certify that:						
1	I have attached the necessary supplementary docket or receipt.					
2	The account is paya	able.				
3	The debt incurred is	s work related	l.			
4	That any private component is identified and the amount has been reimbursed as follows:					
•	Signature of Manager – Governance SupportAuthorised by Chief Executive:Authorised by Mayor:					
Madigie			Born	John Robert		

Date: 6 June 2023

Date: 8 June 2023

Date: 6 June 2023

Na	me:	Helen Beever		
Po	sition:	General Manager – Community Services		
Sta	atement Date:	27 / 05 / 23		
(1)	Creditor:	BP 2GO Te Kuiti		
	Date:	22 May 2023		
	Amount:	\$89.98		
	GL Code:	817 39 705		
	Expenditure:	Replacement of Gas B	Bottle	
 I certify that: 1 I have attached the necessary supplementary docket or receipt. 2 The account is payable. 			y docket or receipt.	
3	The debt incurred i			
4	That any private co	mponent is identified and	the amount has been reimbursed as follows:	
Sig	nature of		Authorised by	
GM – Community Services:		vices:	Chief Executive:	
6)Been		_	Blue	
Dat	te: 8 June 2023		Date: 8 June 2023	

-	me:	Alister Duncan			
Po	sition:	General Manager – Business Support			
Sta	Statement Date: 27 / 05 / 23				
(1)	Creditor:	Solarwinds			
	Date:	3 May 2023			
	Amount:	\$274.31 (\$166.00 US	SD plus Foreign Currency Fee \$6.67 NZD)		
	GL Code:	816 21 700			
	Expenditure:	2 x SolarWinds Dame price) - Annual Mainte	Ware Remote Support Per Technician License (2 to 3 user nance Renewal		
(2)	Creditor:	Teamviewer GMBH			
	Date:	4 May 2023			
	Amount:	\$760.38			
	GL Code:	816 21 700	816 21 700		
	Expenditure:	TeamViewer Business	TeamViewer Business (Computer Software)		
		PAC License: E5E6B2	PAC License: E5E6B263-0E7A-4F7D-A6ACBAC38257C7FD		
		• 200 managed devices			
l ce	ertify that:				
1	I have attached the	necessary supplementary	y docket or receipt.		
2	The account is paya	able.			
3	The debt incurred is	work related.			
4	That any private cor	mponent is identified and	the amount has been reimbursed as follows:		
Sig	nature of		Authorised by		
GM	GM – Business Support		Chief Executive:		
,	Alister's last day at WDC was 4 May 2023		Bhu		
	Date: 8 June 2023				

Name: Alex Bell			
Pos	Position: General Manager – S		Strategy and Environment
Sta	tement Date:	27 / 05 / 23	
(1)	Creditor:	Gore District Council	
	Date:	2 May 2023	
	Amount:	\$411.52	
	GL Code: Expenditure:	817 38 700 Registration for Taitua Government) Leader – Communicati	ara Webinar (Talk It Up - Unleashing the Future for Local ions and Engagement
(2)	Creditor:	Booking.com (Millenni	um Hotel)
	Date:	10 March 2023	
	Amount:	\$691.00	
	GL Code:	817 38 700	
	Expenditure:		lights) – Attendance at 2023 BOINZ (Building Officials nd) Conference (21-24 May 2023) r
1 2 3	2 The account is payable.3 The debt incurred is work related.		
Sigr	nature of	·	Authorised by
GM	GM – Strategy and Environment		Chief Executive:
1	ANROV		Bolin
Date	e: 6 June 2023		Date: 8 June 2023

Name:		Shyamal Ram		
Position:		General Manager – Infrastructure Services		
Statement	Date:	27 / 05 / 23		
(1) Credite	or:	Sierra Café Centre Pla	ice	
Date:		5 May 2023		
Amou	ınt:	\$74.72		
GL Co Exper	ode: nditure:	740 31 705 Lunch – 3 people - a Council	ttendance at Roading Activity meeting with Hamilton City	
(2) Credite	or:	Hamilton City Council		
Date:		5 May 2023		
Amou	ınt:	 \$6.00 Parking Docket only attached - No Receipt Issued 740 31 705 Parking: Attendance at Roading Activity meeting at Hamilton City Council General Manager – Infrastructure Services 		
GL Co	ode:			
Exper	nditure:			
1 I have a 2 The acc 3 The deb	2 The account is payable.3 The debt incurred is work related.			
Signature o	f		Authorised by	
GM – Infras	tructure Ser	vices	Chief Executive:	
StRam			Bhu	
Date: 8 Jun	e 2023		Date: 8 June 2023	



26 CONSOLIDATED STATEMENT RECEIVED 04 JUL 2023

WAITOMO DISTRICT COUNCIL

27 June 2023

THE DIRECTOR WAITOMO DISTRICT COUNCIL P O BOX 404 TE KUITI 3941

TAX INVOICE GST NO. 93 259 688

Westpac Cards Services 53 Galway Street Auckland 1010 Phone: 0800 888 111 +64 9 914 8026 From overseas:



Business Mastercard®

Account summary

Facility Number:	0030 1565 8499
Total Cardholder Limit:	\$25,000.00
Total Cardholder Net Balance:	\$3,484.20
Total Interest and Fees:	\$0.00

Statement period: 28/05/2023 to 27/06/2023

Consolidated summary

CARDHOLDER NAME	ACCOUNT NUMBER	LIMIT \$	BALANCE \$
Ms M D Higgie	0030 2936 5933	10,000	3,106.34
Mrs H M Beever	0030 3956 2081	5,000	0.00
Mr A M Duncan	0030 6052 5296	0	0.00
Mr A M Bell	0030 6627 0319	5,000	0.00
Mr S C Ram	0030 6674 8769	5,000	377.86
	TOTALS	\$25,000	\$3,484.20

Direct Debit payment

We advise that \$3,484.20 will be directly charged to your account 03-0449-0070201-00 on 20 July 2023, please note this transaction for your records.

Mastercard is a registered trademark and the circles design is a trademark of Mastercard International Incorporated.

Westpac Business Mastercard Conditions of Use and applicable fees apply. See westpac.co.nz/business/products-services/credit-cards/ business-mastercard/ for details.

Nar Pos	ne: ition:	Michelle Higgie Manager – Governance Support
Stat	tement Date:	27 / 06 / 23
(1)	Creditor:	Waka Kotahi NZ Transport Agency
()	Date:	29 May 2023
	Amount:	\$249.80
	GL Code:	82027766
	Expenditure:	5,000Km for Fleet Vehicle (Registration KBU339) - Animal Control
(2)	Creditor:	Air New Zealand
	Date:	6 June 2023
	Amount:	\$757.60
	GL Code:	111 40 551
	Expenditure:	Airfares (1 way): Auckland to Queenstown for Mayoral TUIA Representatives (x2) to attend the third wananga - Tuia I Roto at Otakou Marae 25 Tamatea Road Portobello Otakou. (53.2km via SH1 and Portobello Rd from Dunedin airport)
(3)	Creditor:	Air New Zealand
	Date:	6 June 2023
	Amount:	\$689.60
	GL Code:	111 40 551
	Expenditure:	Airfares (1 way): Dunedin to Auckland for Mayoral TUIA Representatives (x2) to attend the third wananga - Tuia I Roto at Otakou Marae 25 Tamatea Road Portobello Otakou (53.2km via SH1 and Portobello Rd from Dunedin airport)
(4)	Creditor:	Waka Kotahi NZ Transport Agency
	Date:	8 June 2023
	Amount:	\$249.80
	GL Code:	82027779
	Expenditure:	5,000 Km for Fleet Vehicle (Registration PFN107) - CEO
(5)	Creditor:	Waka Kotahi NZ Transport Agency
	Date:	12 June 2023
	Amount:	\$249.80
	GL Code:	82027774
	Expenditure:	5,000 Km for Fleet Vehicle (Registration NKQ165) - ISBU
(6)	Creditor:	VTNZ
	Date:	13 June 2023
	Amount:	\$13.37
	GL Code:	82027757
	Expenditure:	Change of Ownership & Registration Label for WDC Abel Concrete Mixer Trailer
(7)	Creditor:	Air New Zealand
	Date:	15 June 2023
	Amount:	\$62.00
	GL Code:	111 40 551
	Expenditure:	Airfares (1 way): Additional Fee to change flight destination and date (change destination from Queenstown to Dunedin and date from Thursday 28th to Friday 29th June) for Mayoral TUIA Representatives (x2) to attend the third wananga - Tuia I Roto at Otakou Marae 25 Tamatea Road Portobello Otakou. (53.2km via SH1 and Portobello Rd from Dunedin airport)

28				
(8)	8) Creditor: Air New Zealand			
	Date:	15 June 2023		
	Amount:	\$274.00		
	GL Code:	111 40 551		
	Expenditure:	Airfares (1 way): Additional Fee to change flight date (change from Tuesday 4 July to Monday 3 July) for Mayoral TUIA Representatives (x2) to attend the third wananga - Tuia I Roto at Otakou Marae 25 Tamatea Road Portobello Otakou. (53.2km via SH1 and Portobello Rd from Dunedin airport)		
(9)	Creditor:	Park n Fly A	uckland	
	Date:	15 June 202	3	
	Amount:	\$60.77		
	GL Code:	111 40 551		
	Expenditure:	Airport Parking (4 days): Mayoral TUIA Representatives attendance at third wananga - Tuia I Roto at Otakou Marae 25 Tamatea Road Portobello Otakou. (53.2km via SH1 and Portobello Rd from Dunedin airport)		
(10)) Creditor: Waka Kotahi NZ Transport Agency			
	Date:	19 June 202	3	
	Amount:	\$249.80		
	GL Code:	82027742		
	Expenditure:	5,000Km RUC for Fleet Vehicle (Registration LHC172) - Water Treatment		
(11)	Creditor:	Waka Kotahi NZ Transport Agency		
. ,	Date:	20 June 202		
	Amount:	\$249.80		
	GL Code:	82027792		
	Expenditure:	5,000Km RUC for Fleet Vehicle (Registration PFN108) - Water Services		
l cer	tify that:			
	-	necessary su	upplementary docket or receipt.	
	The account is paya	•		
3 -	The debt incurred is work related.			
4 -				
Signature of			Authorised by	Authorised by
Man	ager – Governanc	e Support	Chief Executive:	Mayor:
Agligie			AR	John Milant
Date	e: 21 July 2023		Date: 21 July 2023	Date: 21 July 2023

Nan	ne:	Shyamal Ram			
Pos	osition: General Manager – Infrastructure Services				
Stat	tement Date:	27 / 06 / 23			
(4)					
(1)	Creditor: Date:	Fieldays NZ			
		15 June 2023			
	Amount:	\$61.80			
	GL Code: Expenditure:	82027500 2x Tickets to Fieldays for General Manager – Infrastructure Services and			
	Expenditure.	2x Tickets to Fieldays for General Manager – Infrastructure Services and Manager – Internal Services to inspect vehicles, plant and machinery suitable for WDC water services and parks and reserves purposes.			
(2)	Creditor:	Millennium Hotel Rotorua			
	Date:	22 June 2023			
	Amount:	\$247.86			
	GL Code:	12040600			
	Expenditure:	Accommodation (1 Night): General Manager - Infrastructure Services attendance at 3 Waters Reform Conference on 22 and 23 June 2023			
(3)	Creditor:	Millennium Hotel Rotorua			
	Date:	22 June 2023			
	Amount:	\$45.00 No GST invoice/receipt provided			
	GL Code:	12040600			
	Expanditura	Meal: General Manager - Infrastructure Services attendance at 3 Waters Reform			
	Expenditure:	Conference on 22 and 23 June 2023			
(4)	Creditor:				
(4)	-	Conference on 22 and 23 June 2023 Millennium Hotel Rotorua 22 June 2023			
(4)	Creditor:	Conference on 22 and 23 June 2023 Millennium Hotel Rotorua			
(4)	Creditor: Date:	Conference on 22 and 23 June 2023 Millennium Hotel Rotorua 22 June 2023 No GST invoice/receipt provided			
(4)	Creditor: Date: Amount:	Conference on 22 and 23 June 2023 Millennium Hotel Rotorua 22 June 2023 \$4.50 No GST invoice/receipt provided			
(4)	Creditor: Date: Amount: GL Code:	Conference on 22 and 23 June 2023 Millennium Hotel Rotorua 22 June 2023 \$4.50 12040600 Meal: General Manager - Infrastructure Services attendance at 3 Waters Reform			
	Creditor: Date: Amount: GL Code: Expenditure:	Conference on 22 and 23 June 2023 Millennium Hotel Rotorua 22 June 2023 \$4.50 12040600 Meal: General Manager - Infrastructure Services attendance at 3 Waters Reform Conference on 22 and 23 June 2023			
	Creditor: Date: Amount: GL Code: Expenditure: Creditor:	Conference on 22 and 23 June 2023 Millennium Hotel Rotorua 22 June 2023 \$4.50 No GST invoice/receipt provided \$4.50 12040600 Meal: General Manager - Infrastructure Services attendance at 3 Waters Reform Conference on 22 and 23 June 2023 Subway Rotorua			
	Creditor: Date: Amount: GL Code: Expenditure: Creditor: Date:	Conference on 22 and 23 June 2023 Millennium Hotel Rotorua 22 June 2023 \$4.50 No GST invoice/receipt provided \$4.50 12040600 Meal: General Manager - Infrastructure Services attendance at 3 Waters Reform Conference on 22 and 23 June 2023 Subway Rotorua 23 June 2023			
	Creditor: Date: Amount: GL Code: Expenditure: Creditor: Date: Amount:	Conference on 22 and 23 June 2023 Millennium Hotel Rotorua 22 June 2023 \$4.50 12040600 Meal: General Manager - Infrastructure Services attendance at 3 Waters Reform Conference on 22 and 23 June 2023 Subway Rotorua 23 June 2023 \$18.70 12040600 Meal: General Manager - Infrastructure Services attendance at 3 Waters Reform			
(5) I cei 1 2 3 4	Creditor: Date: Amount: GL Code: Expenditure: Creditor: Date: Amount: GL Code: Expenditure: rtify that: I have attached the The account is paya The debt incurred is That any private co	Conference on 22 and 23 June 2023 Millennium Hotel Rotorua 22 June 2023 \$4.50 12040600 Meal: General Manager - Infrastructure Services attendance at 3 Waters Reform Conference on 22 and 23 June 2023 Subway Rotorua 23 June 2023 \$18.70 12040600 Meal: General Manager - Infrastructure Services attendance at 3 Waters Reform Conference on 22 and 23 June 2023 necessary supplementary docket or receipt. able. s work related. mponent is identified and the amount has been reimbursed as follows:			
(5) I cer 1 2 3 4 Sigr	Creditor: Date: Amount: GL Code: Expenditure: Creditor: Date: Amount: GL Code: Expenditure: rtify that: I have attached the The account is pays The debt incurred is That any private contaction	Conference on 22 and 23 June 2023 Millennium Hotel Rotorua 22 June 2023 \$4.50 12040600 Meal: General Manager - Infrastructure Services attendance at 3 Waters Reform Conference on 22 and 23 June 2023 Subway Rotorua 23 June 2023 \$18.70 12040600 Meal: General Manager - Infrastructure Services attendance at 3 Waters Reform Conference on 22 and 23 June 2023 \$18.70 12040600 Meal: General Manager - Infrastructure Services attendance at 3 Waters Reform Conference on 22 and 23 June 2023 necessary supplementary docket or receipt. able. s work related. mponent is identified and the amount has been reimbursed as follows: Authorised by			
(5) I cer 1 2 3 4 Sigr	Creditor: Date: Amount: GL Code: Expenditure: Creditor: Date: Amount: GL Code: Expenditure: rtify that: I have attached the The account is paya The debt incurred is That any private co	Conference on 22 and 23 June 2023 Millennium Hotel Rotorua 22 June 2023 \$4.50 12040600 Meal: General Manager - Infrastructure Services attendance at 3 Waters Reform Conference on 22 and 23 June 2023 Subway Rotorua 23 June 2023 \$18.70 12040600 Meal: General Manager - Infrastructure Services attendance at 3 Waters Reform Conference on 22 and 23 June 2023 \$18.70 12040600 Meal: General Manager - Infrastructure Services attendance at 3 Waters Reform Conference on 22 and 23 June 2023 necessary supplementary docket or receipt. able. s work related. mponent is identified and the amount has been reimbursed as follows: Authorised by			



30

Purpose of Report

1.1 The purpose of this business paper is to brief the Committee on the winding up of Riskpool.

Background

- 2.1 Riskpool is a mutual liability fund that offered public liability and professional indemnity cover to its members from 1 July 1997 to 30 June 2017, a total of twenty years. At its peak, Riskpool provided cover to 82 out of a possible 85 district, unitary and regional councils. As at June 2022, it had paid its member councils \$171.2 million in claims.
- 2.2 Riskpool ceased to offer cover from 1 July 2017, as support from the sector had dropped, particularly from larger councils, and without good support Riskpool could not offer competitively priced cover and risk management services. Riskpool has now been in run-off mode for over 5 years. It is expected that Riskpool will remain in run off for a further 3-5 years.
- 2.3 Riskpool is governed by a trust deed, with covered provided for members via a series of pooled funds. Riskpool's trustee is able to call on its member councils for financial support for each of Riskpool's funds, commonly referred to as "calls". Riskpool members (including Waitomo District Council) paid an interim call in July 2019 with Riskpool advising that it expected to make a final call prior to wind up.
- 2.4 Council included in its 2021-22 Annual Report, a contingent liability disclosure for the obligation for the final call. No provision was made at that time due to the uncertainty of amount and timing of the final call.

Commentary

- 3.1 To achieve an orderly wind-up, all claims must be settled and paid and Riskpool has been working towards this since 2017 with only 6 open claims remaining at December 2022.
- 3.2 One particular claim has a bearing on the timely wind-up of Riskpool and the quantum of a final call(s) that will need to be made. This involves proceedings served on Riskpool by a member council in June 2017 in relation to a liability claim which had previously been declined. The claim included both weathertight and non-weathertight defects for a multi-unit apartment block and was declined in its entirety. The member accepted that Riskpool was correct in declining the weathertight defects, but claimed it was still entitled to be covered for its liability in respect of the non-weathertight defects.
- 3.3 Riskpool and its legal advisors held a consistent view that the member council did not have a valid claim against Riskpool. In June 2021, the High Court found in Riskpool's favour. In September 2022 the Court of Appeal reversed the finding in favour of the member council. Riskpool applied to the Supreme Court for a final decision, the appeal was held in April 2023.
- 3.4 There are a number of other claims, some involving court proceedings, which involve the same issue (i.e., claims involving both weathertight and non-weathertight defects) which are waiting on the outcome of the Supreme Court decision.

- 3.5 Further to this some of the other claims involve late notification issues (i.e., where the claims were not notified until after the members had left the scheme).
- 3.6 On 2 August 2023, a letter was received from Riskpool advising that the Supreme Court had dismissed Riskpool's appeal. The letter is included as an attachment to this business paper.
- 3.7 The effect of this decision means that Riskpool now has a liability for that members' claim in respect of the non-weathertight defects. Riskpool's reinsurers have reserved their position regarding cover for the claim, which means Riskpool may be required to make a call on member councils to pay that claim.
- 3.8 A hearing is set down for 11 December 2023 to resolve the amount of the claim. Riskpool are now seeking advice from the member council as to the amount they intend to seek at the hearing so that they can advise all members in the next 2-3 weeks of the likely maximum liability and the likely level of the call that will need to be made in respect of this claim.
- 3.9 For the other claims involving late notification, Riskpool intends to apply to have those claim/proceedings struck out.
- 3.10 For those claims for non-weathertight defects which are not impacted by late notification, further information is being sought about the actual or anticipated liability. As Riskpool's reinsurers have reserved their position for these other claims, it may mean there will be future calls on member councils for these claims.
- 3.11 Once the information is received from Riskpool on the maximum liability and level of call that will be required, staff will make an assessment on the impact on the 2022-23 Annual Report. The initial assessment is that a new provision may need to be recognised at 30 June 2023 for the future calls from Riskpool.
- 3.12 No allowance has been made in the budget for the future calls.
- 3.13 A further update will be provided to Council once the information has been received from Riskpool.

Suggested Resolution

The business paper on Riskpool – Update on Winding Up be received.

TINA HITCHEN CHIEF FINANCIAL OFFICER

7 August 2023

Attachment: Letter from Riskpool – Update on Winding Up (A681454)



2 August 2023

Ben Smit Waitomo District Council PO Box 404 TE KUITI 3941 bens@waitomo.govt.nz

Riskpool: Update on Winding Up

Dear Ben

On 7 June 2023 we wrote to members with an update on Riskpool's appeal to the Supreme Court regarding a liability claim concerning both weathertight and non-weathertight defects, where the member has sought to be covered for its liability for the non-weathertight defects.

On 1 August 2023, the Supreme Court issued its decision in which it has dismissed Riskpool's appeal.

The effect of the Court's decision is that Riskpool now has a liability for that member's claim in respect of the non-weathertight defects. At present, Riskpool's reinsurers have reserved their position regarding cover for the claim, which means that Riskpool may be required to make a call to pay that claim. Before that can occur, the amount of the claim (which is still in dispute between the parties) needs to be quantified. There is a hearing set down in the High Court on 11 December 2023 to resolve that issue. We are seeking advice from the member concerned as to the amount that they intend seeking at the hearing, which should enable Riskpool to advise all members of the likely maximum liability and therefore the likely level of the call that may need to be made. We hope to be in a position to provide further information regarding that within the next two to three weeks.

As also noted in our letter of 7 June 2023, there are a number of other claims, some involving Court proceedings, which involve the same issue and which have been waiting on the outcome of the Supreme Court decision. Many of those other claims involve late notification issues (that is, the claims were not notified to Riskpool until after the members had left the Scheme) and Riskpool intends applying to have those claims/proceedings struck out. For those claims which do not involve late notification issues, further information is being sought about the actual or anticipated liability of those members in respect of the non-weathertight defects. At present, Riskpool's reinsurers have also reserved their position regarding cover for these other claims which might mean that there is a need to make further calls in the future relating to these claims.

We welcome the Supreme Court decision which clarifies an important matter of law for our members. We also acknowledge there will be some uncertainty in respect of future calls and the path to winding up and we will continue to keep members updated as these matters progress.

If you have any questions please contact CEO, Charlie Howe.

Yours sincerely

Charlie Howe CEO Civic Financial Services Ltd

Marty Grenfell Chair of LGMFT (Riskpool) L



Purpose of Report

1.1 The purpose of this business paper is to provide an update on WDC's debt position and compliance with borrowing limits for the period ended 30 June 2023.

Background

- 2.1 The total borrowings and net debt position are regularly reviewed and monitored against current interest rates and compared to the current 10YP and Annual Plan Forecasts. This includes monitoring against WDC's borrowing limits as set in the Financial Strategy, with reporting to the Audit and Risk Committee on a quarterly basis.
- 2.2 Bancorp, Council's external treasury advisors, prepare a quarterly Treasury Reporting Dashboard that includes information on:
 - Market environment impacting interest rates and Local Government Funding Agency (LGFA) borrowing rates,
 - Council's funding profile,
 - Council's debt and hedging profile,
 - Council's cost of borrowing funds, and
 - Council's compliance with its Treasury Management Policy.
- 2.3 A copy of the Bancorp Treasury Reporting Dashboard for the period ended 30 June 2023 is enclosed separately and forms part of this business paper.

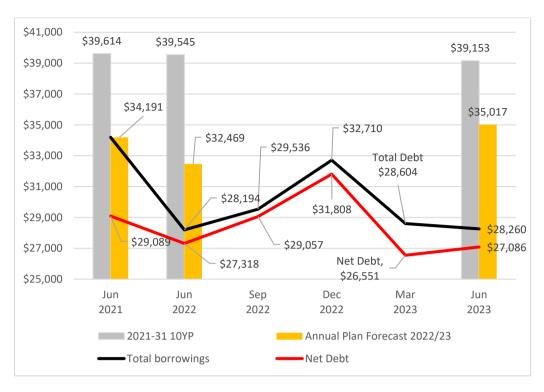
Commentary

3.1 **PUBLIC DEBT**

- 3.2 At 30 June 2023 public debt was **\$28.3 million** and net debt was **\$27.1** million. At 30 June 2022 public debt was **\$28.2** million and net debt¹ was **\$27.3** million.
- 3.3 The following graph shows the total borrowings and net debt position compared to forecast debt from the 10YP 2021-31 and the Annual Plan 2022/23.

¹ Net debt is total public debt less LGFA Borrower notes and unrestricted cash.





3.4 Borrowings are less than forecast in the Annual Plan due to the utilisation of cash surpluses (bought about in part by reduced operating costs) and unspent capital expenditure during the last two financial years.

3.5 **INTEREST EXPENSE**

- 3.6 Total interest expense for the financial year was \$1.29 million which was \$35,000 more than the budget of \$1.26 million. The additional interest cost was due to increasing interest rates applicable to debt which is on a floating rate profile.
- 3.7 The assumed interest rate used in the Annual Plan for the 2022/23 year was 3.71%. The weighted average interest rate at 30 June 2023, excluding the drawn Westpac Bank Multi Option Credit Line facility but including the credit facility fee is 5.10%.
- 3.8 Interest expense is expected to continue to increase due to anticipated increases in interest rates over the short term. Of the total borrowings of \$28.3 million, the floating interest rate debt totals \$12 million at 30 June which may be affected by interest rate increases, the remaining \$16 million of public debt is on a fixed interest rate exposure which is unaffected by short term interest rate changes, up until the date fixed rate arrangement expires (The remaining amount is accrued interest and finance lease liability).

3.9 **BORROWING LIMITS**

- 3.10 The borrowing limits set in the Financial Strategy are:
 - The ratio of net debt to total revenue will not exceed 165%
 - Net interest will not exceed 20% of annual rates.

	Limit	Actual Jun 2022	Actual Jun 2023 Interim Unaudited
Net debt to total revenue	<165%	62%	58%
Net interest to annual rates	<20%	5%	6%

- 3.11 WDC is currently well below these limits so has borrowing capacity should this be required.
- 3.12 A standby credit facility with Westpac bank with a credit limit of \$10 million is in place. At 30 June there was nil drawn from this facility.

3.13 INTEREST RATE EXPOSURE

3.14 Fixed rate hedging band 2-4 years (June 2025 - June 2027)

- 3.15 WDC is currently operating outside its policy limits for fixed rate hedging percentages for the 2-4 years band, as highlighted on page 4 the Bancorp Treasury Reporting Dashboard and depicted in the top left chart on page 5. The breach relates to the fixed rate cover which reduces to nil in September 2026, whereas the Treasury Policy requires at least 20% of the total debt portfolio to be fixed for 2-4 years (ie, until June 2027).
- 3.16 This breach was noted at the February 2023 Audit and Risk meeting and at the May 2023 Council meeting. The rationale for the breach is due to the uncertainty around the Three Waters Reforms and the risk associated with entering into further fixed term cover beyond July 2026. The latest changes to the reform announced in April 2023 means the transfer of waters assets will now take place in July 2026. The anticipated funding attributed to '3 waters' debt will be utilised for debt repayment. No new debt settlement information (post the April 2023 announcement) has been received for the '3 waters' transition and it is unclear at this stage whether the debt settlement will be received as a lump sum or phased over a number of years.
- 3.17 It is not recommended to enter into further fixed rate cover beyond July 2026 at this time to avoid having outstanding hedges in place, when the underlying hedged debt is likely to be repaid through this cash injection.
- 3.18 Although the current hedges Council holds are "in the money" meaning they could be cashed out and Council receives cash (rather than paying), this could not be guaranteed (and is unlikely) for any new swaps executed now.
- 3.19 The Treasury Management Committee is maintaining a watching brief of the debt market and progress of the Three Waters Reform.

3.20 INTEREST RATE SWAP VALUATIONS

- 3.21 Included in the balance sheet is the valuation of the interest rates swaps that are in place at balance date for both current and forward starting swaps. These are included as "Derivative Financial Instruments" and recognised at market value at balance date. The valuation at 30 June 2023 is \$557,233 as an asset.
- 3.22 Hedge effectiveness has been maintained through the year, which means they have matched to interest movements in their associated debt tranche. That allows for the movement in their valuation from the prior year to be shown in "Other Comprehensive Revenue and Expense" rather than in the Surplus/(Deficit) in the Income Statement.
- 3.23 A gain on cashflow hedges of \$390,000 will be shown in Other Comprehensive Revenue and Expense.

3.24 BANCORP TREASURY SERVICES LIMITED

3.25 Attached is the Bancorp Treasury Services Limited Treasury Reporting Dashboard as at 30 June 2023.

Suggested Resolution

The business paper on Treasury Management Report for period ended 30 June 2023 be received.

WAYNE LA ROCHE ASSET ACCOUNTANT

TINA HITCHEN CHIEF FINANCIAL OFFICER

Attachment:

ment: Bancorp Treasury Services Limited: Treasury Management Dashboard as at 30 June 2023 (A678606)



Treasury Reporting Dashboard

As at 30 June 2023

STRICTLY PRIVATE AND CONFIDENTIAL





- Economic Commentary

Global (for the June 2023 quarter)

Stubbornly high core inflation, tight labour markets, and wage inflation continue to impact the developed economies, which has seen several central banks continue to hike. Some, like the Reserve Bank of Australia ("RBA") and the Bank of Canada ("BoC"), return to hiking after having earlier paused during the quarter.

37

At its June meeting, the US Federal Reserve ("Fed") paused its hiking cycle for the first time since March 2022, with the Fed Funds range at 5.00%-5.25%. However, this stalling will likely be consigned to the history books as the 'pointless pause' given that Fed Chair, Jerome Powell emphasised in his semi-annual testimony to Congress that "the process of getting inflation down to 2% has a long way to go (as) the labour market remains very tight". He also reminded markets that "we don't see rate cuts any time soon. The FOMC broadly feels it will be appropriate to raise rates again this year, and perhaps two more times," to support the FOMC's dot plot forecasts.

The benchmark US 10-year bond yield touched a quarterly low of 3.26% in early April but climbed in the second half of May up to 3.83% as the debt ceiling fiasco played out. There was a brief respite from the selling until yields began another up-move in response to concerns that inflation would remain high for a longer than expected period and that this would have to be met with further increase in the Fed Funds rate. By the end of June, the yield had reached 3.88%.

While the European Central Bank ("ECB") met expectations, raising the deposit rate by 25bps to 3.50% at its June meeting, the risks remain firmly skewed towards higher rates for longer after ECB President Christine Lagarde announced, "inflation is expected to remain too high for too long. The ECB has more ground to cover. Barring a material change to our baseline, it is very likely that we will continue to increase rates at our next policy meeting in July." Interestingly, there is increasing evidence of splits within the ECB after Germany's Isabel Schnabel, a member of the bank's Executive Board and noted hawk announced, "it is better to overdo it [with rate hikes] than to fall short," while French Governor François Villeroy, a dove, called for calm emphasising "we are guided by data, not forecasts."

The June RBA Board meeting minutes confirmed that the risks have shifted to the upside when it comes to achieving the inflation target. The arguments favouring the two policy options of a pause or a 25bps rate increase were largely familiar: the slowing in activity and uncertain duration of policy lags versus the current strength of domestic inflation indicators, particularly the stickiness of services inflation.

Inflation in Australia came out better than expected after the May monthly release saw headline inflation fall to 0.0% from 0.3% in April. On an annual basis, inflation came in at 5.6%, a 13-month low, lower than last month's 6.8% and forecasts of 6.1%. Unfortunately, the 'core' print wasn't so encouraging, coming in at 6.4% on the year, while the trimmed mean eased to 6.1% from April's 6.7%.





- Economic Commentary

New Zealand (for the June 2023 quarter)

BANCORP

	OCR	90 day	2 years	3 years	5 years	7 years	10 years
31 March 2023	4.75%	5.24%	5.03%	4.72%	4.40%	4.31%	4.27%
30 June 2023	5.50%	5.70%	5.47%	5.09%	4.69%	4.55%	4.50%
Change	+1.25%	+0.46%	+0.44%	+0.37%	+0.29%	+0.24%	+0.23%

38

New Zealand entered a recession after March quarter GDP contracted -0.1%. This, combined with the December quarter's -0.7% (revised lower from -0.6%), means the domestic economy contracted -0.8% over the six months to 31 March. In annual terms, the economy grew 2.2%, although it was lower than the 2.6% forecast. While many will 'blame' Cyclone Gabrielle for the poor March quarter result, the main areas of weakness in the data were services, transport, manufacturing, and education, suggesting the wider economy is in a more precarious state than previously forecast.

Since the Reserve Bank of New Zealand's ("RBNZ") 25bps rate hike to 5.50% in May, domestic interest rate moves have been subject to the inputs and influences of international movements. This has seen the swap curve firm 23bps-46bps higher, with the larger increases occurring at the short end of the yield curve. Looking ahead, the RBNZ could now be on-hold until its November meeting, given that Governor Orr's comments at the May *Monetary Policy Statement* ("MPS") suggest that the RBNZ is unlikely to change its economic outlook by the 12 July meeting. While the General Election (on 14 October) will likely result in the RBNZ maintaining the status quo as, generally speaking, central bankers don't want to be seen to be placing undue influence on political events. The major upcoming data releases will be June quarter CPI (19 July), unemployment (2 August), retail sales (23 August), the Treasury's Economic and Fiscal Update 2023 (12 September), and June quarter GDP (21 September). Beyond the RBNZ meeting and data releases, the focus from financial markets will be on the depth and duration of the domestic recession and corporate performance and forecasts.

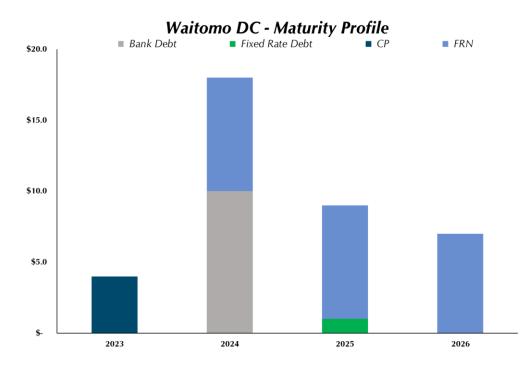
By the end of June, the markets were assigning a 28% chance that the OCR would climb to 5.75% by the end of the year and that the first cut would be in the middle of 2024, with the OCR at 4.50%-4.75% by October 2024. This is in contrast to the RBNZ which sees the OCR remaining at its current level until late 2024.

Even though the RBNZ has signalled an end to its hiking cycle, movements in New Zealand swap rates have been driven by movements in international yield curves until the cutting cycle begins. As an example, the recent rally in local swap rates has seen the 5-year swap rate break out of its prior 4.25%-4.50% range and rally to close the quarter at 4.69%, driven by the recent rally in US treasury yields, which saw the 10-year Treasury bond break out of its recent 3.30%-3.60% range to finish the quarter at 3.88%.

Internationally, investors will be monitoring the ratings agencies for any hints of a possible NZ sovereign rating downgrade, while the performance of the NZD and NZ interest rates will be largely dependent upon international inputs, especially international equity volatility, as liquidity drains ahead of the northern hemisphere summer.



Funding, Liquidity and Hedging Bands



Policy Compliance	Compliant
Have all transactions been transacted in compliance with policy?	Yes
Is fixed interest rate cover within policy control limits?	No
Is the funding maturity profile within policy control guidelines?	Yes
Is liquidity within LGFA control limits?	Yes
Are swaps transacted with approved counterparties?	Yes

BANCORP

Debt **\$28.0m** External Council Drawn Debt

\$28.0m Funds Drawn from LGFA

Headroom = committed bank facility

Liquidity Ratio

139.58%

Definition: Includes Cash Reserves + Lines of Credit + Drawn Debt)/Drawn Debt (excludes Borrower Notes and restricted cash).

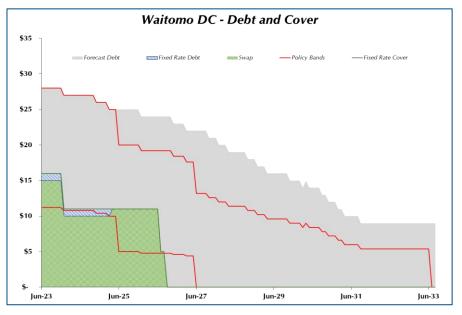
Cost of Funds as at 30 June

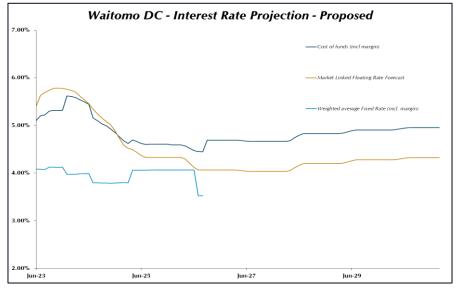
5.10%

Fixed Rate Hedging Bands									
Minimum Maximum Policy									
0 - 2 years	40%	100%	Compliant						
2 - 4 years	20%	80%	Non-Compliant						
4 - 8 years	0%	60%	Compliant						



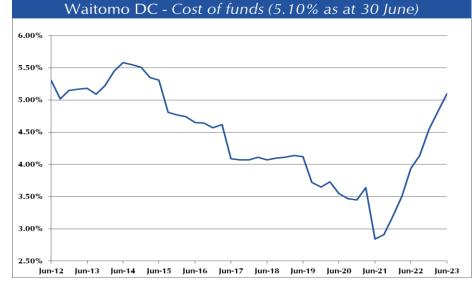
Interest Rate Risk Management





BANCORP

Current % of Debt Fixed	57.1%
Current % of Debt Floating	42.9%
Value of Fixed Rate (m)	\$16.0
Weighted Average Cost of Fixed Rate Instruments	3.63%
Value of Forward Starting Cover	\$5.0
Value of Floating Rate (m)	\$12.0
Current Floating Rate	5.63%
All Up Weighted Average Cost of Funds Including Margin	5.10%
Total Facilities In Place	\$38.0





LGFA Borrowing Rates ⁴¹

As at 30 June

Listed below are the credit spreads and applicable interest rates as of 30 June for Commercial Paper ("CP"), Floating Rate Notes ("FRN") and Fixed Rate Bonds ("FRB"), at which Waitomo District Council ("WDC") could source debt from the Local Government Funding Agency ("LGFA").

Maturity	Margin	FRN (or CP Rate)	FRB
3 month CP	0.20%	5.89%	N/A
6 month CP	0.20%	6.04%	N/A
April 2024	0.46%	6.15%	6.28%
April 2025	0.49%	6.18%	5.98%
April 2026	0.55%	6.24%	5.67%
April 2027	0.70%	6.39%	5.57%
May 2028	0.82%	6.51%	5.52%
April 2029	0.91%	6.60%	5.54%
May 2030	0.96%	6.65%	5.52%
May 2031	1.02%	6.71%	5.56%
April 2033	1.10%	6.79%	5.61%
May 2035	1.18%	6.87%	5.75%
April 2037	1.20%	6.89%	5.81%





WDC - LGFA Borrowings 42

As at 30 June 2023, WDC had \$28 .0million of core debt, all of which is sourced from the LGFA using Commercial Paper, FRNs, and FRBs. WDC also has a bank facility with Westpac Bank for \$10.0 million that matures on 1 July 2024, which has a margin of 90 basis points and a line fee of 30 basis points. Details of WDC's drawn debt as at 30 June is as follows:

Instrument	Maturity	Yield	Margin	Amount
LGFA CP	4-Sep-23	5.62%	N/A	\$4,000,000
LGFA FRN	18-Apr-24	6.20%	0.65%	\$3,000,000
LGFA FRN	11-Sep-24	6.37%	0.69%	\$5,000,000
LGFA FRB	19-Apr-25	3.68%	N/A	\$1,000,000
LGFA FRN	22-Apr-25	6.05%	0.49%	\$5,000,000
LGFA FRN	30-Aug-25	6.28%	0.57%	\$3,000,000
LGFA FRN	24-Jul-26	6.22%	0.66%	\$5,000,000
LGFA FRN	30-Aug-26	6.37%	0.66%	\$2,000,000





Swap details and valuation As at 30 June

As at 30 June, WDC had four interest rate swaps which convert a portion of the floating interest rate exposures into a fixed rate. Details of the swaps are contained in the following table.

Start Date	Maturity Date	Rate	Amount	Market Value
24/01/2017	24/01/2024	3.84%	\$5,000,000.00	\$69,062
20/04/2020	20/04/2025	3.93%	\$5,000,000.00	\$150,029
11/09/2020	11/09/2026	2.89%	\$5,000,000.00	\$316,639
22/04/2025	22/07/2026	3.95%	\$5,000,000.00	\$21,503
	-		\$20,000,000	\$557,233





Disclaimer

IMPORTANT NOTICE

Statements and opinions contained in this report are given in good faith, but in its presentation, Bancorp has relied on primary sources for the information's accuracy and completeness. Bancorp does not imply, and it should not be construed, that it warrants the validity of the information. Moreover, our investigations have not been designed to verify the accuracy or reliability of any information supplied to us. It should be clearly understood that any financial projections given are illustrative only. The projections should not be taken as a promise or guarantee on the part of Bancorp. Bancorp accepts no liability for any actions taken on the basis of this information and it is not intended to provide the sole basis of any financial and/or business evaluation. Recipients of the information are required to rely on their own knowledge, investigations and judgements in any assessment of this information. Neither the whole nor any part of this information, nor any reference thereto, may be included in, with or attached to any document, circular, resolution, letter or statement without the prior written consent of Bancorp as to the form and content in which it appears.

CONFIDENTIALITY

The information provided herein is provided for your private use and on the condition that the contents remain confidential and will not be disclosed to any third party without the consent in writing of Bancorp first being obtained.

GET IN TOUCH

Bancorp New Zealand Ltd Head Office, Level 3, 30 Customs Street, Auckland 09 912 7600

www.bancorp.co.nz







Purpose of Report

- 1.1 The purpose of this business paper is to present Waitomo District Council's delivery performance on non-financials for the 2022/23 financial year ending 30 June 2023.
- 1.2 A copy of the KPI (Key Performance Indicator) Report is included as an attachment to this business paper.

Background

- 2.1 The WDC Ten Year Plan (10YP) 2021-2031 was adopted in June 2021 which includes the outcomes Council is aiming to deliver for the community through each activity area. Each group of activities has a level of service that we have agreed with the community to deliver.
- 2.2 These outcomes and levels of service are reported on to the community via the Annual Report at the end of each financial year.
- 2.3 Each quarter a report is produced to monitor the performance of the activities and levels of service by way of the KPI's developed through the 10YP 2021-2031.

Commentary

3.1 SERVICE PERFORMANCE SUMMARY

3.2 Of the 59 key performance indicators measured, 39 (66%) have been achieved, 18 (31%) not achieved, and 2 (3%) with no data available.

Leadership

- 3.3 Two measures not achieved and one with no data available. In Quarter 3, one Council agenda was uploaded only one day prior to a meeting rather than two days as required; this was due to staff responding to Cyclone Gabriel. The result of the 2023 Residents Survey for Council Communications was 87%, below the 90% target.
- 3.4 The third measure in this section, the evaluation of the annual Civil Defence exercise, has not yet been assessed so there is no data available.

Community and Partnership

3.5 One measure not achieved as the Youth Council did not resume this year. This was not seen as a priority given the current school environment, with the effects of Covid-19, students catching-up, teachers strikes, and absenteeism. Time is being taken to revise the Youth Council; a refresh of which will be launched in the 2023/2024 FY.

Recreation and Property

3.6 One measure not achieved for resident satisfaction with parks and open spaces, 2023 survey result was 83% down from 89%.

Regulatory Services

3.7 Two measures not achieved due to administration errors relating to building consents and LIM reports.

Solid Waste

3.8 Satisfaction with rural transfer stations is a new measure, the result of the 2023 Residents Survey of 91% satisfaction will be used as the new benchmark.

Stormwater

3.9 Three measures not achieved following flooding events in January and Cyclone Gabriel. The Council reported thirteen habitable floors affected by flooding and received 7.5 complaints per 1000 properties about urban stormwater across the year.

<u>Wastewater</u>

3.10 Three measures not achieved, one for resolution times for callouts in Piopio due to times from contractors not being reported correctly; improvements are being put in place to address this issue. The further two not-achieved results relate to complaints about wastewater in Piopio and the rest of the District, largely related to systems faults and blockages.

Water Supply

- 3.11 Five measures are not achieved: high consumption of water in Piopio has resulted in high average daily consumption overall, this is due to high unaccounted water loss through leaks. Comprehensive leak detection programme planned for 2023/24 FY.
- 3.12 Attendance time to callouts, and resolution times for urgent callouts are also over the target. Water services are working to reduce this reporting issue caused by manual reporting processes resulting in inaccurate data. Devices to be introduced to contractors to address this.
- 3.13 Protozoal compliance has failed in Maniaiti/Benneydale and Piopio due to high turbidity and data loss of greater than 1 minute. Any loss of data for this length of time results in non-compliance.

Roads and Footpaths

3.14 One measure is not achieved due to the occurrence of three serious injury crashes and one fatality this year. Compared to the 2021/22 financial year, when there was only one serious injury crash and one fatality, this is an increase of two for the year to date.

Suggested Resolution

The business paper for the Progress Report KPI's for period ended 30 June 2023 be received.


ALICE TASKER SENIOR STRATEGY AND POLICY ADVISOR

CHARMAINE ELLERY MANAGER STRATEGY AND POLICY

Attachment: Quarter 4 KPI Progress Report for period ending 30 June 2023 – A681027

Key Performance Indicators Progress Report

For the period 1 April 2023 to 30 June 2023

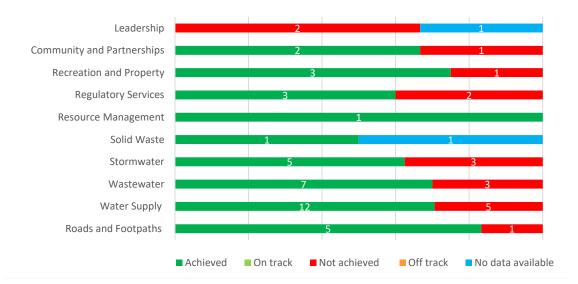




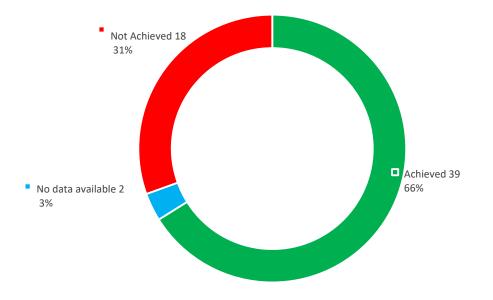
INTRODUCTION

The 2021-31 10 Year Plan (10YP) was adopted in June 2021. It sets out outcomes we aim to deliver for our community, through the activities we undertake. Within each group of activities outlined in the 10YP, we have outlined the levels of service we intend to deliver.

The purpose of this report is to provide high-level updates of these Council activities for the months of April to June 2023. The report covers progress on groups of activities non-financial KPI (Key Performance Indicators).



SERVICE PERFORMANCE SUMMARY AS AT 30 June 2023



Of the 59 key performance indicators measured, 39 (66%) have been achieved, 18 (31%) not achieved, and 2 (3%) with no data available.



SERVICE PERFORMANCE MEASURES									
Performance Measure Status									
•	•		0						
Not Achieved	Off Track	Achieved	On Track	Data not available					

	Leadership									
You can expect	Measure	Q1	Q2	Q3	Q4	Target/Result	Commentary			
Provide and promote governance processes that are robust and transparent for our community	Percentage of Council agendas that are publicly available two working days or more before the meeting.	0	0	•	•	Target: 100% Result: 94%	Of the 16 Council and Committee meetings convened during the year, one agenda was not publicly available two working days prior to a meeting due to staffing resources impacted by the Civil Defence Declaration made because of Cyclone Gabrielle.			
Effective communication with our community.	Percentage of residents satisfied with the effectiveness and usefulness of Council Communications	0	0	0	•	Target: 90% Result: 87%	The result from the June 2023 Residents Survey was 87% down from 90% in 2021.			
Emergency preparedness through community- based emergency management	The evaluation of annual exercise as a measure of effectiveness of training	0	0	0		Target: Increasing trend Result: No data	Emergency Operation Centre was activated in January 2023 and will be used for assessment. Previous result from May 2022 was 74%.			

Community and Partnerships								
You can expect	Measure	Q1	Q2	Q3	Q4	Target/Result	Commentary	
Contestable grant funding is disseminated through a robust process.	Percentage of grants funding available is disseminated	0	•	•	•	Target: ≥ 80% Result: 88% of grant funding was disseminated.	88% of grant funding has been disseminated through the contestable grant funds. A total of 33 grants were approved during the year.	
Council supports the delivery of youth related projects by the Youth Council.	Youth Council undertakes two youth related projects per year.	0	•	•	•	Target: 2 Result: 0	Not a priority given the current school environment. Time is being taken to revise the Youth Council; a refresh will be launched in the 2023/2024 FY.	



development p	≥5 initiatives or promotional opportunities	0	0			Target: ≥ 5 Result: 5	Stadium; Housing Assessment, Housing Strategy; District profiled in key publications; Travel trade marketing and famils; Ambassador Programme developed.
---------------	---	---	---	--	--	--------------------------	---

Recreation and Property									
You can expect	Measure	Q1	Q2	Q3	Q4	Target/Result	Commentary		
We provide parks and open spaces across our district.	Percentage of residents satisfied with or parks and open spaces.	0	0	0	•	Target: ≥ 89% Result: 83%	The result from the June 2023 Residents Survey was 83% down from 89% previously.		
We provide pools and community facilities that are compliant with legislative standards.	Current Building Warrant of Fitness (BWOF) for facilities with compliance schedules.	•	•	•	•	Target: Achieve Result: Achieved	All BWOF's have been received and are current.		
We will provide a comprehensive library facility for our community.	Percentage of residents satisfied with the quality of the library facility and service.	0	0	0	•	Target : ≥ 85% Result : 95%	The result from the June 2023 Residents Survey was 95%.		
We provide public toilets for our community and visitors to the district.	Percentage of residents satisfied with the quality of public toilets.	0	0	0	•	Target: ≥ 85% Result: 89%	The result from the June 2023 Residents Survey was 89%.		

	Regulatory Services											
You can expect	Measure	Q1	Q2	Q3	Q4	Target/Result	Commentary					
We ensure the public sale and supply of alcohol is undertaken safely and responsibly.	All premises that sell alcohol are licensed.	•	•	•	•	Target: 100% Compliance Result: 100%	100% compliance.					
Building consents are processed in a timely fashion.	Building consents are processed within 20 working days.					Target : 100% Result: 99%	Year end 99% compliance. Q1 98% & Q2 97% (administrative error), Q3 100% & Q4 100%.					

WAITOMO DISTRICT COUNCIL | PROGRESS REPORTING - KPI | Q4 | A681027 | Page 4 of 11



Council will process, inspect, and certify building work in the Waitomo District.	WDC maintains building control systems and process to meet IANZ Audit requirements		•			Target: BCA Accreditation achieved Result: Achieved	Assessed in June 2022, not due again until June 2024.
We provide land information Services (LIMs) efficiently.	LIMs are processed within statutory timeframe.	0	•	•	•	Target : 100% Result: 98%	Year end 98% compliance. Q1 100%, Q2 98% (administrative error), Q3 100%, Q4 96% (administrative error).
We provide an effective Animal Control Service.	Percentage of residents satisfied with the provision of the Animal Control Service.	0	0	0		Target: ≥ 75% Result: 77%	77% of respondents were satisfied with animal control services in the June 2023 Residents Survey.

	Resource Management											
You can expect	Measure	Q1	Q2	Q3	Q4	Target/Result	Commentary					
Resource consents are processed in accordance with legislation.	All non-notified resource consents are processed within statutory timeframes.	0	0	0		Target: 100% Result: 100%	All non-notified resource consents received have been processed within statutory timeframes.					

	Solid Waste											
You can expect	Measure	Commentary										
We provide safe solid waste facilities within District.	Percentage of users that are satisfied with the rural transfer service stations.	•	•	•		Target: New measure Result: 91%	Result of the June 2023 Residents Survey was 91%, this is the new baseline.					
We will provide a reliable kerbside rubbish collection to stop rubbish becoming a health risk. ¹	There are no more than 10 justifiable complaints per week about uncollected rubbish.	0	0	0		Target: New measure ≤ 10 per week Result: 0.35	Year-end average 0.35 complaints per week or 18 complaints in 52 weeks.					

 $^{^{\}rm 1}$ Kerbside collection services offered in Te Kuiti, Waitomo Village, Piopio, and Mokau.

	Stormwater												
You can expect	Measure	Q1	Q2	Q3	Q4	Target/Result	Commentary						
We maintain and operate	The number of flooding events ² that occur in the district in a financial year.	0	0	•	•	Target: 0 Result: 2	There were two flooding events in Q3: 28 Jan floods, and Cyclone Gabrielle on 3 Feb.						
the stormwater network in a way that minimises the likelihood of stormwater entering habitable buildings.	For each flooding event the number of habitable floors affected in a financial year.	0	0	•	•	Target: ≤ 1 per 1000 connections (2,655 connections) Result: 4.91 per 1000 connections	Two incidents were raised as service requests in Q3 on 28/1 and 3/02. During the above events, seven residential & four commercial buildings were visited by Building Services and recorded as flooded. Total recorded by Council is 13, this may not reflect unreported flooding.						
We comply	abatement notices	0	0	0		Target: 0 Result: 0	There have been no notices received.						
with our resource consent conditions and	infringement notices	0	0	0		Target: ≤ 2 Result: 0	There have been no notices received.						
minimise the impact of stormwater on	enforcement orders	0	0	0		Target: 0 Result: 0	There have been no enforcement orders.						
the environment.	successful prosecutions	0	0	0	•	Target: 0 Result: 0	There have been no successful prosecutions.						
We will respond within a reasonable timeframe to flooding.	The median response time ³ to attend a flooding event (measured from the time that the notification is received to the time that service personnel reach the site).	0	0	0	•	Target : ≤ 180 minutes (3hrs) Result: 2hr 44min							
The Council provides a reliable stormwater collection service.	The number of complaints received about the performance of the Council's urban stormwater system per 1,000 properties connected.	0	0	•	•	Target: ≤ 4 complaints per 1,000 properties (2,655 connections) Result: 7.5 per 1000 properties	There were two flooding events in Q3 resulting in 17 complaints about urban stormwater, particularly in Te Kuiti. Total annual complaints 20.						

 $^{^2}$ A flooding event means an overflow of stormwater from a territorial authority's stormwater system that enters a habitable floor. Habitable floor refers to the floor of a building (including a basement) but does not include ancillary structures such as stand-alone garden sheds or garages.

³ The median response times for resolution, in a year, measured from the time that the Council receives notification to the time that service personnel confirm resolution of the blockage or other fault.



	Wastewater												
You can expect	Measure	Q1	Q2	Q3	Commentary								
We will attend	The median attendance time for callouts, from the time that we received notification to the time that our service personnel reach the site.	0	0	0		Target: ≤180 minutes (3hrs) Result:2hr 05min							
and resolve issues with the wastewater system within a reasonable	The median resolution time of callouts, from the	0	0	0	•	Target: Rest of District ≤540 minutes (9hrs) Result: 5hr 32min							
timeframe. ⁴	time that we received notification to the time that our service personnel confirm the fault or interruption has been resolved.	0	•	•	•	Target : Piopio ≤540 minutes (9hrs) Result : 19hrs 34min	Improvements have been made to the reporting system. Delays in resolving some faults has increased the average resolution time. Mostly these are attended to by external contractors.						
Compliance with the	abatement notices	0	0	0	•	Target: 0 Result: 0							
Council's resource consents for discharge from	Infringement notices	0	0	0		Target: 0 Result: 0							
its sewerage system, measured by the number of the following	enforcement orders	0	0	0	•	Target: 0 Result: 0							
(received by Council in a financial year).	convictions received	0	0	0		Target: 0 Result: 0							
Our wastewater system is operated and	The number of complaints about wastewater odour, system faults or blockages and	•	•	•		Target: Piopio complaints per 1,000 connections ≤35 (Total number of connections 210) Result:181 per 1000	Total of 38 complaints annually, largely related to systems faults and blockages.						
maintained to minimise odour and blockages.	complaints about our response to issues with its wastewater system.	0	0	0	•	Target : Rest of District complaints per 1,000 connections ≤35 (<i>Total number of</i> <i>connections 1794</i>) Result : 39 per 1000	Total of 70 complaints annually, mostly concerning blockages.						

⁴ The median response times for resolution, in a year, measured from the time that the Council receives notification to the time that service personnel confirm resolution of the blockage or other fault.



reduce the risk wea	mber of dry ather overflows a financial year	0	0	0		Target: Total complaints per 1,000 connections ≤10 (Total number of connections 1,794) Result: 0	No dry weather overflow complaints were received this quarter.
---------------------	--	---	---	---	--	--	---

		W	/ate	r sı	ıppl	y						
You can expect	Measure	Q1	Q2	Q3	Q4	Target/Result	Commentary					
We provide water that is safe to drink and hygienic to	Water quality complies with the drinking water standards for (a) bacteria	0	0	0		Target: Achieve Compliance Result: Achieved	All Water Treatment Plants complied with Bacteriological requirement under Taumata Arowai Drinking Water Quality Assurance Rules. ⁵					
use which meets the drinking water standards.	Water quality complies with the drinking water standards for (b) protozoa	•	•	•	•	Target: Achieve compliance Result: Not achieved	Maniaiti/Benneydale & Piopio Water Treatment Plants failed the Protozoa compliance based on continuous monitoring requirements.					
We provide an efficient and	Percentage of real water loss from the Council's networked reticulation system in a financial year in:											
effective water supply. We will achieve this by	Te Kuiti	0	0	0		Target: ≤ 20% Result: 13.14%	Compared to 15.3% the year previous					
undertaking activities such as water	Mokau	0	0	0		Target : ≤ 5% Result: 1.1%	Compared to 20.7% the year previous					
leakage detection and maintaining the	Piopio	0	0	0		Target: ≤ 5% Result: 0.67%	Compared to 0.3% the year previous					
network of water pipes. ⁶	Maniaiti/Benneydale	0	0	0		Target: ≤ 10% Result: 8.64%	Compared to 17.3% the year previous					
We provide efficient management of demand for water for our community.	The average consumption of drinking water per Waitomo District resident, per day.	0	•	•	•	Target: ≤ 400 litres per person per day Result: 470I/day	High consumption of water in Piopio due to high unaccounted water loss through leaks. Comprehensive leak detection programme planned for 2023/24 FY.					

 $^{^{5}}$ The New Zealand Drinking Water Standards are monitored by Taumata Arowai as a national standard for

 ⁶ Water Losses includes real losses through leaks in the network and apparent losses through metering inaccuracies or water theft. This does not include unauthorised consumption.



	The median attendance time ⁸ for urgent callouts, from the time that we received notification to the time that our service personnel reach the site.	0	0	0	•	Target: ≤ 180 minutes (3hrs.) Result: 27hr 40mins	
We will respond within a reasonable	The median resolution time ⁹ of urgent callouts, from the time that we received notification to the time that our service personnel confirm the fault or interruption has been resolved.	0	0	0	•	Target: ≤ 540 minutes (9hrs.) Result: 26hrs 24mins	Working to reduce this reporting issue caused by manual reporting processes resulting in inaccurate data. Devices to be introduced to contractors to address this.
timeframe to issues with the water supply. ⁷	The median attendance time for non-urgent callouts, from the time that we received notification to the time that our service personnel reach the site.	•	•	•	•	Target ≤ 660 minutes (11 hrs.) Result: 57hrs 40mins	
	The median resolution time of non-urgent callouts, from the time that we received notification to the time that our service personnel confirm the fault or interruption has been resolved.	0	0	0	•	Target: ≤ 96 hours (4 days) Result: 70hrs 11mins	
We provide water that is	The total number of c by Council in a year f		aints r	eceive	ed		
wholesome and is reliably supplied. The measure indicates customers and	Drinking water clarity	0	0	0		Target: ≤ 20 per 1000 connections Result: 5.66	
community satisfaction with the quality of the water.	Drinking water taste	0	0	0	•	Target: ≤ 5 per 1000 connections Result: 0.38	

⁷ Resolution and attendance based on working days are defined as Monday – Friday, excluding public holidays. If notification is received on the weekend or public holiday the timeframes start from the next working day.

¹⁰ Total number of connections is 2640

⁸ Measured from the time that the local authority received notification to the time that service personnel reach the site.

⁹ Measured from the time that the local authority received notification to the time that service personnel confirm resolution of the fault or interruption.

Drinking water odour	0	0	0	•	Target: ≤ 5 per 1000 connections Result: 0.38	
Drinking water pressure flow	0	0	0	•	Target: ≤ 20 per 1000 connections Result: 2.64	
Continuity of supply	0	0	0	•	Target: ≤20 per 1000 connections Result: 7.92	
Council's response to any of these issues.	0	0	0		Target: New measure ≤20 per 1000 connections Result: 0	

	Ro	oads	and	Foo	tpa	ths	
You can expect	Measure	Q1	Q2	Q3	Q4	Target/Result	Commentary
We are working towards a safe network with a vision of a decreasing trend of deaths and serious injuries on Waitomo District roads within ten years. We aim to achieve this by delivering projects that are focused on maintaining, upgrading, or changing the conditions of the roading environment to keep our community safe	The change from the previous financial year in the number of fatalities and serious injury crashes on Waitomo District's local road network.	0		•	•	Target: ≤ 1 Result: Serious Injury crashes YTD: 3 Fatal crashes YTD: 1 Change in serious injury: 2 Change in fatality: 0	During Q4 there has been 0 fatalities and 1 serious crash. YTD 1 fatality and 3 serious crashes, compared to 1 fatality & 1 serious crash the year previous.
We aim for a smooth road that provides comfort for road users and improves the safety of the roads.	The average smooth travel exposure rating across the sealed road network. ¹¹	•	•	•	•	Target: 90% (of total network) Result: 90%	Achieved at 90% below 150 NAASRA count.

¹¹ Percentage of measured sealed road lane kilometres not exceeding a NAASRA roughness count rating of 150 to be at least 90%. NAASRA is a generally acceptable measure of road roughness. A NAASRA count of less than 150 indicates an acceptable level of ride comfort.



We will maintain the overall condition of the unsealed roads to a specified adequate standard.	Percentage of unsealed road metaled each year.	0	0	0	•	Target: 10% (of total network) Result: 22.18%	22.2% of the unsealed network has received metalling in 2022/23. Q4 saw a push on metalling in various locations. Roads where logging operations taken place were some of the main drivers for this.
We will maintain the road network by resealing it as needed. Resurfacing is only undertaken as required depending on the condition of the surface in that financial year.	The percentage of Waitomo District's sealed local road network that is resurfaced each year.	0	0	0	•	Target: 7% (Of total network) Result: 7.2%	Due to sub-contract availability a couple of the asphalt sites were deferred. 33.17km of road or 7.2% of the network has been resurfaced in 2022/23.
We will provide footpaths that are well maintained. The measure is the percentage of footpaths that meet the service level	The percentage of footpath network that falls within a condition rating of 3. ¹²	•	•	•	•	Target : 90% Result: 97%	Condition rating of footpaths is undertaken every 3 years, the assessment was completed in June 2022.
We will investigate and respond to the customer about their request for service relating to road and footpath issues.	The percentage of customer service requests relating to roads and foot paths responded to within 10 working days.	0	0	0	•	Target : 80% Result: 96%	96% of service requests responded to within 10 working days. Of 847 requests, 35 took more than 10 days to respond to.

 $^{^{\}rm 12}$ Acceptable ratings being 1-very good 2-good and 3-fair as assessed by industry trained raters.





Purpose of Report

1.1 The purpose of this business paper is to brief the Committee on Waitomo District Council's (WDC) health and safety performance during the 2022/23 year.

Background

- 2.1 Elected Members are provided ongoing progress reports to provide visibility of health and safety performance and various key performance indicators.
- 2.2 This report has been structured to align with the SafePlus Programme developed by WorkSafe NZ, ACC and MBIE in 2017. The programme is voluntary and aims to support organisations wanting to improve their health and safety culture and exceed minimum compliance requirements.

Commentary

3.1 **LEADERSHIP COMMITMENT**

- 3.2 Under the Health and Safety at Work Act 2015, "Officers" are required to exercise due diligence to provide them with a level of assurance that health and safety is being effectively managed. Due diligence requires the need for "Officers" to keep up to date with health and safety matters and information; ensure critical risks are effectively controlled; ensure health and safety is adequately resourced; ensure appropriate monitoring and reviews are conducted to provide assurance and verify that health and safety matters are being appropriately addressed.
- 3.3 Identified improvements and actions during the 2022/23 year included:
 - 3.3.1 Approved Fire Evacuation Schemes in place for Treatment Plants where the quantities of hazardous substances meet the threshold.
 - In progress, awaiting final hazardous substances compliance requirements for relevant plants before application can be submitted.
 - 3.3.2 Development and rollout of Tomo, the new Health and Safety software system.
 - Official rollout to the whole organisation occurred on 23 May 2023.
 - 3.3.3 Complete health and safety assessments across WDC's quarry network.
 - Completed. Management is working on actions to be taken from this review.
 - 3.3.4 Support and encourage a continued increase in site safety inspections and near miss recording.
 - Ongoing.

- 3.3.5 SafePlus self-assessment.
 - Completed.
- 3.4 The Annual Plan for 2022/23 was approved by the Senior Management Team in June 2022. The Key Performance Indicators below provide an indication of how we tracked against the set objectives.

КРІ	Target	Status
Site Inspections	5 per month	
Workplace Inspections	1 quarterly	
Health and Safety Committee Meetings	1 per month	
Near Miss Reporting	10% increase	

Red light = target not reached – management focus required Yellow light = target almost reached – maintain management focus Green light = target achieved or exceeded

- 3.5 Conducting an organisational self-assessment was one of WDC's Health and Safety Annual Plan 2022/23 objectives. Management and staff were emailed a link by SafePlus in March 2023, with the self-assessment questionnaire completed by 62% of staff.
- 3.6 Results were shared with the Senior Management Team and the Health and Safety Committee to identify improvement opportunities. The results were presented to all staff at the Tomo rollout event held in May 2023.
- 3.7 Outcomes showed a result of "Performing" with some improvement opportunities identified.

 Developing
 Performing
 Leading

 If is Management
 Performing
 Image: Sector S

Health and safety performance of Waitomo District Council

- 3.8 A summary of the assessment findings were:
 - Some risks are not managed as well as they could be e.g., stress, hazardous substances.
 - Management and staff may have differing views on whether WDC thinks about impacts on health and safety of staff during decision making.
 - WDC talks to staff about health and safety in a way that is understood.

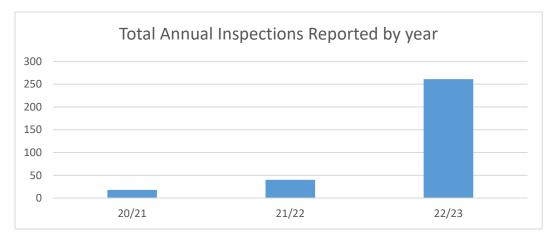
- 3.9 Agreed actions to develop and implement following the assessment include:
 - Carry out hazardous substances audit.
 - Identify and implement relevant wellbeing education/training.
 - Develop and implement wellbeing self-help tools.

3.10 **COUNCIL ADMINISTRATION BUILDING – HEALTH AND SAFETY**

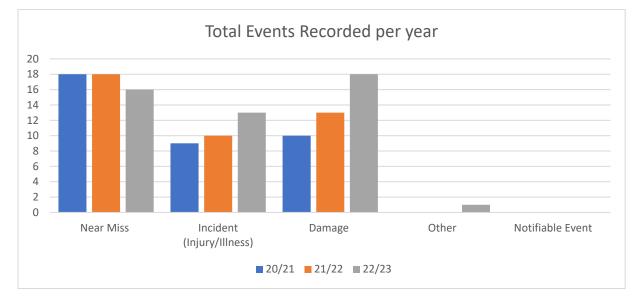
- 3.11 The Health and Safety at Work Act states Officers (Chief Executive and Elected Members) are responsible for ensuring identified risks are managed effectively.
- 3.12 Following the seismic assessment results of the Queen Street administration building, the Senior Management Team initiated/agreed to implementing controls to manage the risk until seismic strengthening can occur:
 - Secure all large/heavy objects that could fall during an earthquake.
 - Review earthquake emergency response procedure.
 - Practice earthquake emergency response every six months until strengthening has occurred.
 - Relocate customer services staff and allow other higher risk staff to work remotely if preferred and where practical.

3.13 WORKER ENGAGEMENT PARTICIPATION AND REPRESENTATION

- 3.14 WDC continues to maintain an active Health and Safety Committee. The Committee consists of five elected Health and Safety Representatives (HSR's), a senior management representative, Health and Safety Administrator and WDC's external Health and Safety Advisor.
- 3.15 The Health and Safety Committee meetings occur monthly and have been frequently attended. These meetings are minuted and held on file on the WDC document management system. Actions from the meeting are transferred into Tomo to ensure all actions are held in one location.
- 3.16 Health and Safety Representatives and Management have demonstrated an increased commitment to health and safety, by engaging in workplace and site inspections. This is an excellent increase on a lead indicator, highlighting increased monitoring of operational areas, including contractors.



- 3.17 48 events were reported in 2022/23, compared to the 41 events reported in 2021/22.
- 3.18 With an increase in injuries and damages, this highlights the need for management to actively encourage an increase in near miss reporting. With the rollout of Tomo, it is hoped that this will make it easier for staff to record near misses. Reporting will continue to be



encouraged, enabling WDC to identify preventative actions rather than corrective actions following an injury or damage.

3.19 11 formal training courses have been held during 2022/23 to ensure compliance is maintained and to provide tools and education to frontline workers.

	Training provided in 2022/23	
Confined Space and Gas Detection	Off-Road Vehicle - 4x4	 Three Steps to Life – Cardiac Arrest
Heights Safety Induction	 Accident and Event Investigation 	 Customer Conflict – Mental Awareness
Heights Safety Refresher	ICAM Investigation	 Skin Health Education Session
 Management and Handling of Hazardous Substances 	 Advanced Work-Based First Aid 	

3.20 **RISK MANAGEMENT**

- 3.21 All Risk Registers have been developed using WDC's risk matrix and undergo an annual review with consultation from staff and HSR's. These are currently being uploaded into Tomo.
- 3.22 The top five risks that have previously been identified by the Senior Management Team remain unchanged:
 - 1 **Working Alone** Lone worker devices are in place and monitored to provide staff with security/support at all hours. Vehicle monitoring devices (Smartrak) are installed in vehicles to provide vehicle location (in cell network coverage areas only).
 - 2 Contractor Management The SHE Pre-Qualification used by WDC; contractor's health and safety processes, evidence and insurances are evaluated and approved before carrying out physical works giving WDC an assurance that contractors are managing health and safety.
 - 3 **Confined Spaces** Training is current. A Job Safety Analysis and permit system has been set up for staff to use when planning a confined space entry. Site safety inspections are required during this activity to ensure safe work practices and procedures are being followed.

- 4 Aggressive Behaviour Training for customer facing roles occurred in late-2022 and will be re-scheduled for a refresher in the coming months. Lone worker devices are available to all field staff and duress buttons available for Customer Services staff to use as necessary. Any aggressive behaviour is recorded as a near miss and investigated.
- 5 **Driving and Vehicle Usage** Driver training has been delivered to those staff who drive off-road and for those who tow trailers. Smartrak is installed in all vehicles to monitor vehicle locations as needed.
- 3.23 Approved Fire Evacuation Schemes have been obtained for applicable Council-owned buildings. The next fire evacuation drill for the Council offices will be conducted in September 2023.
- 3.24 Six-monthly earthquake drills at the Council office have commenced. The first drill was successful and as per the revised procedures. The next earthquake drill is scheduled for December 2023.
- 3.25 WDC continues to liaise with the quarry operator to ensure they maintain health and safety plans and compliance with resource consents. WDC engaged a company to carry out Geotech investigations/design plans and report. Infrastructure Services will ensure that this information remains current and that the quarry operations are carried out in line with lease agreements and Quarry Safety Plans.
- 3.26 Arrangements are being made to set up a committee involving WDC and occupants/tenants at the aerodrome to ensure there is consultation, coordination and cooperation between stakeholders to manage health and safety matters effectively.
- 3.27 An information sharing session has been scheduled for WDC's contractors. This session will be held in August 2023 at the Les Munro Centre to provide education to contractors on their health and safety responsibilities, inform them of what they can expect from WDC and what WDC requires from contractors.

3.28 STAFF WELFARE AND WELLBEING

3.29 Each month a wellbeing topic is promoted to encourage physical health and mental wellbeing. The programme includes national health campaigns.

Month	Initiative
August	Heart Health
September	Maori Language Week & Mental Health Awareness
October	New Zealand National Shakeout
November	Diabetes Action Month
December	Safe Driving over the Holidays
January	Sun Smart
February	LIVE Session - Making Exercise work for you
March	LIVE Session - How to control your own money
April	Mole Map
Мау	NZSL Week
June	LIVE Session - Cultivating Mindfulness in High-stress Environments

3.30 A new wellbeing tool was obtained through the Co-Lab Health and Safety group and tailored to WDC. The "Temperature Check" tool can be used as a self-help tool for staff, but primarily for managers to use as a tool with their team to help determine workloads. The categories highlight any staff that may be under pressure which may impact work quality and/or wellbeing.



4.1 Implementation of the 2023/24 Health and Safety Annual Plan with objectives and key performance indicators actively tracked. A copy of the plan is attached to this business paper.

63

- 4.2 Approved Fire Evacuation Schemes are in place for all workplaces that are required to have them and are trialled every six months.
- 4.3 Engage with contractors to provide education and information through a Contractor Health and Safety Information Sharing session.
- 4.4 Bullying and harassment training provided to management and staff.
- 4.5 Support and encourage a continued increase in safety inspections and near miss recording.

Suggested Resolution

The Progress Report: Health and Safety be received.

Been

HELEN BEEVER GENERAL MANAGER – COMMUNITY SERVICES

August 2023

APPENDIX A

HEALTH AND SAFETY ANNUAL PLAN 2023/24



Providing a safe and healthy work environment - enabling our people to create a vibrant district, where people can live and feel safe.

E 3		RISK
LEAD HEALTH AND SAFETY	ENGAGE WORKERS	MANAGE RISKS
 ✓ Provide a safe and healthy workplace ✓ Ensure all risks are managed ✓ Demonstrate commitment to health and safety 	 ✓ Consult with workers where decisions may impact their health and safety ✓ Seek learning opportunities and/or improvements for workers 	 ✓ Identify hazards/risks ✓ Know and understand our critical risks ✓ Monitor controls to ensure they are effective
 OUR OBJECTIVES/PRIORITIES → Our health and safety management system is implemented and effective → Identify and implement preventative actions to enable continuous improvement 	OUR OBJECTIVES/PRIORITIES → Regular team/committee meetings are held → All health and safety events are recorded → Consult with workers regularly on our objectives and priorities	OUR OBJECTIVES/PRIORITIES → Hazards/risks and their controls are understood → Work practices and controls are implemented → Workers have the relevant training
 MEASURES ✓ Management system internal audit carried out with no critical non-conformances ✓ Zero overdue actions in Tomo 	 MEASURES ✓ Daily and monthly meetings held ✓ Near hits recorded and investigated ✓ Workers are involved in consultation processes 	MEASURES ✓ Critical risks are reviewed six monthly ✓ Worksite inspections carried out monthly ✓ Training is current



Document No: A679473

Report To: Audit and Risk Committee



Meeting Date:

15 August 2023

Subject:

Progress Report: Procurement Summary Schedule (January 2023 – June 2023)

Information Only

Purpose of Report

1.1 The purpose of this business paper is to present to the Committee a summary of the procurements made in the period 1 January 2023 to 30 June 2023 in accordance with Waitomo District Council's Procurement Policy.

Background

- 2.1 Waitomo District Council's (WDC) Procurement Register (Register) provides a formal "one stop" reference to record WDC's procurement decisions.
- 2.2 The Register, at an operational level, provides a summary of the procurement decisions together with the associated financial components.
- 2.3 The Register provides procurement information including:
 - Procurement Description.
 - Type of Contract: Physical Works, or Professional services, or goods and services.
 - Term of contract.
 - Procurement Selection process adopted: All of Government (AOG), Syndicated, Tender, Quote or Direct Appointment.
 - Reason for exemption (if applicable).
 - Number of tenders/quotes received.
 - Tender/quote range.
 - Evaluation method.
 - Awarded contract value.
 - Contractor/supplier.
- 2.4 The Register provides key financial information for each procurement including:
 - Total cumulative value.
 - Price range of Tenders/Quotes received.
- 2.5 The keeping of records is part of an overall Risk Management Framework and assists in the early identification of risks.
- 2.6 All procurement documents such as the quotes, tender responses, notices to tenderers and related correspondence are held in the relevant physical contract folder, captured electronically, and the detail added to the Register.

Commentary

- 3.1 WDC's Procurement Policy (the Policy) was last reviewed and adopted with amendments by Council on 31 May 2022.
- 3.2 Changes made to the Policy include amending policy thresholds and procurement requirements.

3.3 The Tenders Subcommittee (a subcommittee of WDC's Senior Management Team) operates to assist the Chief Executive in undertaking the management of procedures to ensure sound probity methods are followed, risks are mitigated, and quality documentation is produced in relation to the procurement of goods and services necessary to deliver WDC's work programme and operations as provided for in the adopted 10 Year Plans and Annual Plans.

66

Procurement Summary Schedule

4.1 The attached Procurement Summary Schedule (PSS) report provides details of procurements that result in a total contract award over \$200,000 + GST, and/or where the supplier selection method has deviated from the Procurement Policy, and a procurement exemption has been approved by the Chief Executive.

4.2 Exemption Reason

- 4.3 The Audit and Risk Committee have requested that the reason for granting a Procurement Exemption be included in the PSS. As a result, the Headings of the five criteria provided for in the Policy will now be included in the PSS as the reason for granting an exemption.
- 4.4 The Policy extract below provides detail of those five criteria, of which at least one must be met for a Procurement Exemption to be granted.

Procurement Exemption

The supplier selection method and process for the relevant threshold should be followed fully. If deviation from the process is required, the reason for the deviation should comply with one or more of the following criteria:

- 1. **Monopoly or limited supplier situation**: Where there is a monopoly or very limited supplier situation and only one or two Suppliers capable of supplying the requirements (e.g. engaging an arrangement for the supply of electricity on a network where the network is owned by a single party); or
- 2. **Proprietary technology**: Where a Supplier is the sole Supplier and/or patent holder of a specific product that is required by WDC. WDC must be satisfied that the proprietary technology is the most appropriate for the needs of WDC; or
- 3. **High Risk Activities:** The risks of a competitive process outweigh the benefits of competition and would potentially create risk for WDC; or
- 4. **Unique business proposition**: Where a Supplier has a unique business proposition that can minimise risks or costs to WDC. This could include existing knowledge relevant to a project; or
- 5. **Existing contract**: If goods, services and/or works are in addition to, or necessary for the completion of, delivery of an existing contract, provided that the original contract was publicly advertised, and a change of Supplier cannot be made for economic, technical, legal or practical reasons.

The key requirement is the direct appointment represents best value for WDC. Poor planning or organisation of procurement is not justification for deviation from the framework. In all instances a procurement exemption must be signed off by the Chief Executive.

Suggested Resolution

The Progress Report: Procurement Summary Schedule (1 January 2023 to 30 June 2023) be received.

StRam

SHYAMAL RAM GENERAL MANAGER – INFRASTRUCTURE SERVICES



PROCUREMENT SUMMARY SCHEDULE

2023 Quarter Two (April - June)

Contract / Order No.	Contract Title / Procurement Description	Type of Contract (Physical Works, Professional Services or Goods and Services)	Term of Contract	One-off or Ongoing Supply	Selection Process (AOG, Syndicated, Panel, Tender, Quote or Direct Appointment)	Exemption Reason	No. of Tenders / Quotes Received	Tender / Quote Range (GST exclusive)	Evaluation Method	Awarded Contract Value (Total cummulative)	Awarded To	Meeting Date	GM	Remarks
PO 75580	Supply and Install 96m of PE pipe at Lawrence St	Physical Works	N/A	One-off	Direct Appointment	Unique business proposition	N/A	N/A	N/A	\$93,415	McIndoe Group Ltd	N/A	Infrastructure Services	
PO 75823	Mangarino Road Level Crossing repairs	Physical Works	N/A	One-off	Direct Appointment	Monopoly or limited supplier situation	N/A	N/A	N/A	\$77,081	KiwiRail Ltd	N/A	Infrastructure Services	
PO 76501	Public Liability & Prof Indemnity Insurance 2023/24	Professional Services	1 Year	Ongoing	Direct Appointment	Unique business proposition	N/A	N/A	N/A	\$66,084	Marsh Ltd	N/A	Finance	
500/22/041	Mangatoa Road RP 2.3-3.2 Slip Repairs	Physical Works	1 Year	One-off	Tender	N/A	3	\$2,491,360 - \$3,036,079	PQM	\$2,491,359.77	Cambridge Excavators Ltd	28/04/23	Infrastructure Services	Reported in Q1
500/22/040	Footpath and Associate Works 22-24	Physical Works	2 Year	One-off	Tender	N/A	2	\$999,263 - \$1,344,507	PQM	\$999,262.87	Cambridge Excavators Ltd	28/04/23	Infrastructure Services	Reported in Q1
500/22/024	3 Waters Renewals 2022/24	Physical Works	2 Year	One-off	Tender	N/A	3	\$1,205,593 - \$2,089,409	PQM	\$1,205,593	Cambridge Excavators Ltd	05/04/23	Infrastructure Services	
500/22/042	Rangatahi Pathway Programme	Services	3 Years	Ongoing	Direct Appointment	Risk of a competitive process outweigh the benefits of competition	N/A	N/A	N/A	\$858,373.00	Aotahi Ltd	N/A	Community Services	



PROCUREMENT SUMMARY SCHEDULE

2023 Quarter One (January to March)

Contract / Order No.	Contract Title / Procurement Description	Type of Contract (Physical Works, Professional Services or Goods and Services)	Term of Contract	One-off or Ongoing Supply	Selection Process (AOG, Syndicated, Panel, Tender, Quote or Direct Appointment)	Exemption Reason	No. of Tenders / Quotes Received	Tender / Quote Range (GST exclusive)	Evaluation Method	Awarded Contract Value (Total cummulative)	Awarded To	Meeting Date	GM	Remarks
500/23/004	i-SITE & Railway Building 1 - Alterations, Renovations and New Fitouts	Physical Works	N/A	One-off	Quote	N/A	4	\$126,239.10 - \$248,710.80	LPC	\$ 126,239.10	RB Thomas Ltd	N/A	Infrastructure Services	
500/22/038	WDC Bridge Structural Maintenance Repairs 22/23/24	Physical Works	N/A	One-off	Tender	N/A	2	\$1,382,184.63 - \$1,757,527.67	PQM	\$1,156,024.48	Maxbuild Ltd	15/03/23	Infrastructure Services	
500/22/035	Kopaki Road II RP 6.04 Road Retreat	Physical Works	N/A	One-off	Tender	N/A	3	\$625,037.40 - \$772,980.96	PQM	\$646,729.83	Inframax Construction Ltd	08/02/23	Infrastructure Services	
PO 75124	Chambers Room Zoom Room Equipment Renewal	Physical Works	N/A	One-off	Direct Appointment	Monopoly or limited supplier situation	N/A	N/A	N/A	\$51,370.56	Connect NZ Ltd	N/A	Business Support	

Document No: A652119 Report To: Audit and Risk Committee Meeting Date: 15 August 2023 Subject: Progress Report: WDC Resource Consents -Compliance Monitoring (January to June 2023) Type: Information Only

Purpose of Report

1.1 The purpose of this business paper is to brief Council on compliance reporting against Resource Consent conditions, due during the fourth quarter of 2022/23.

Risk Considerations

2.1 This is a progress report only, and as such no risks have been identified regarding the information contained in this business paper.

Commentary

- 3.1 Waitomo District Council (WDC) is required to report on resource consent compliance to Waikato Regional Council (WRC) in accordance with the conditions that regulate the various resource consents held by WDC.
- 3.2 The following tables set out details of the compliance reporting requirements for WDC's resource consents.

RESOURCE CO	DNSENT	REPORT DUE
Monthly		
No. 116844 -	Benneydale Water Treatment Plant Condition 9 (Surface Water Take)	Monthly
No. 117290 -	Piopio Wastewater Treatment Plant Condition 26 (Discharge)	Monthly
No. 140685 -	Rangitoto Quarry Landfill, William Street, Te Kuiti Conditions 65 & 66	Not yet commenced
Quarterly		
No. 112639 -	Te Kuiti Wastewater Treatment Plant Conditions 7 - 19 (Discharge) Condition 30	December, March, June, September
No. 140685 -	Te Kuiti Landfill, William Street Conditions 65 & 66	Not yet commenced
No. 101753 -	Te Kuiti Landfill, William Street Condition 11 (Within 2 months of sampling)	February, May, August, November

RESOURCE CO	DNSENT	REPORT DUE
Six Monthly		
No. 133317 -	Te Kuiti Water Treatment Plant Conditions 5, 6, 10 & 11	January/July
No. 118813 -	Benneydale Wastewater Treatment Plant Conditions 16 - 23	January/July
No. 117945 -	Benneydale Water Treatment Plant (Backwash) Condition 3	April/October
No. 107477 -	Piopio Water Treatment Plant Conditions 6, 7, 8 & 9	May/November
No. 107478 -	Piopio Water Treatment Plant Conditions 10, 15 & 16	May/November
No. 140685 -	Te Kuiti Landfill, William Street Conditions 62 & 63 (Within 2 months of sampling)	Not yet commenced
Annual		
No. 118813 -	Benneydale Wastewater Treatment Plant Condition 26	31 March
No. 120340 -	Mokau Closed Landfill Conditions 3, 6 & 10	Monitoring Ceased by mutual agreement with WRC (11/2017)
No. 105054/55	/56/57/58/59/60 - Waitomo Stormwater Schedule A (22) Conditions 4 - 6	31 May
No. 105054 -	Te Kuiti Stormwater Condition 6	31 May
No. 116274 -	Benneydale Water Treatment Plant Conditions 2, 3, 4 & 7 (Groundwater Take)	1 June
No. 113544 -	Mokau Water Treatment Plant (Water Take) Conditions 2 & 4	July
No. 113545 -	Mokau Water Treatment Plant (Backwash) Conditions 2 - 8	July
No. 140685 -	Rangitoto Quarry Landfill, William Street, Te Kuiti Annual Report Condition 71	Not yet commenced
No. 101753 -	Te Kuiti Landfill, William Street Annual Report Condition 4 Independent Peer Reviewer	Мау
No. 120048 -	Te Kuiti Wastewater Treatment Plant Condition 7	1 December
No. 112639 -	Te Kuiti Wastewater Treatment Plant Condition 20 (Discharge)	September
No. 103287, 10)3288 and 103289 - Te Kuiti, Walker Road - Closed Landfill	November

RESOURCE CO	DNSENT	REPORT DUE
No. 103193 -	Benneydale Closed Landfill SH30 Conditions 2, 3 & 5 No. 103194 - Conditions 2 & 3	Monitoring Ceased by mutual agreement with WRC (08/2018)
No. 103196 -	Piopio Closed Landfill Conditions 2, 3 & 4	Monitoring Ceased by mutual agreement with WRC (08/2018)
No. 103198 -	Aria Closed Landfill Conditions 2 & 4	Monitoring Ceased by mutual agreement with WRC (08/2018)
Biennial		
No. 117290 -	Piopio Wastewater Treatment Plant Conditions 7 & 9 (Discharge) (Review Operations and Management)	September 2014, 2016, 2018, etc.
No. 112639 -	Te Kuiti Wastewater Treatment Plant Condition 24 (Review Operations Management Plan)	June 2015 (<i>and every two years after</i>)
No. 118813 -	Benneydale Wastewater Treatment Plant Condition 27 (Review Management Plan Review)	from 2010 every two years
Other		
No. 112639 -	Te Kuiti Wastewater Treatment Plant Condition 28 (Complete Passage/Migration Barrier Assessment within 3 years of commencement date)	Within 3 years: 18 December 2017 Completed: 1 July 2020

Resource Consent Compliance Reports: January to March 2023

3.3 The following Resource Consent Compliance Reports have been made to WRC during the third quarter of 2022/23:

1. AUTH116844.01.01 – Maniaiti/Benneydale Water Treatment Plant Condition 9 (Surface Water Take) Report Due: Monthly

Activity Description	Take up to 180 cubic metres per day of water from an unnamed tributary of the Mangapehi Stream for Benneydale water supply purposes.
Reporting Period:	December 2022
Compliance Status:	Compliant
WDC Reference:	A647634

Reporting Period: January 2023				
Compliance Status:	Compliant			
WDC Reference:	A649556			

Reporting Period:	February 2023
Compliance Status:	Compliant
WDC Reference:	A653745

2. AUTH117290.01.01 – Piopio Wastewater Treatment Plant Condition 26 (Discharge) Report Due: Monthly

Activity Description	Discharge up to 135.4 cubic metres of treated municipal sewage in any 24-hour period from the Piopio Wastewater Treatment System to the Mokau River.
Reporting Period:	December 2022
Compliance Status:	Compliant
WDC Reference:	A647635

Reporting Period:	January 2023
Compliance Status:	Compliant. There were exceedances on the discharged volume, but this is not related to the treated wastewater. These exceedances were due to the excessive water that accumulated due to the heavy rain that was experienced on the last 3 days of the month.
WDC Reference:	A637203

Reporting Period:	February 2023
Compliance Status:	Compliant. There were exceedances on the discharged volume, but this is not related to the treated wastewater. These exceedances were due to the excessive water that accumulated due to the heavy rain during the start of the month.
WDC Reference:	A654052

AUTH112639.01.01 – Te Kuiti Wastewater Plant Conditions 7, 17 & 30 (Discharge) Report Due: Quarterly

Activity Description	To discharge treated wastewater to the Mangaokewa Stream from the Te Kuiti Wastewater Plant.
Reporting Period:	October 2022 – December 2022
Compliance Status:	Compliant
WDC Reference:	A647655

4. AUTH101753.01.01 – Te Kuiti Landfill Condition 11 (Leachate monitoring) Report Due: Quarterly

Activity Description	Place up to 232,000 tonnes of municipal solid waste onto or into land, in the Rangitoto Quarry Landfill, William Street, Te Kuiti.
Reporting Period:	October 2022 – December 2022
Compliance Status:	Compliant
WDC Reference:	A649575

5

AUTH133317.01.01 – Te Kuiti Water Treatment Plant – Water Take Conditions 5, 6, 10 & 11 Report Due: Semi - Annually

Activity Description	To take water from the Mangaokewa Stream for domestic and municipal water supply purposes.
Reporting Period:	July 2022 – December 2022
Compliance Status:	Compliant
WDC Reference:	A647636

6

-

AUTH118813.01.01 – Maniaiti /Benneydale Wastewater Treatment Plant Discharge

Conditions 7, 9, 16, 21 & 23

Report Due: Semi - Annually

Activity Description	Discharge up to 85 cubic metres per day of treated municipal wastewater onto land on a seasonal basis or discharge to the Mangapehi Stream.
Reporting Period:	July 2022 – December 2022
Compliance Status:	Compliant
WDC Reference:	A647645

AUTH138063.01.01 – Te Waitere Wastewater Disposal Conditions 4, 12 & 16 Report Due: Annually

Activity Description	Discharge up to 10.3 cubic metres of primary treated wastewater from residential and community sources onto land.
Reporting Period:	July 2020 – June 2022
Compliance Status:	Compliant
WDC Reference:	A648161

Compliance Reports: April to June 2023

3.4 The following Resource Consent Compliance Reports have been made to WRC during the second quarter of 2022/23:

1. AUTH116844.01.01 – Maniaiti/Benneydale Water Treatment Plant Condition 9 (Surface Water Take) Report Due: Monthly

Activity Description	Take up to 180 cubic metres per day of water from an unnamed tributary of the Mangapehi Stream for Benneydale water supply purposes.
Reporting Period:	March 2023
Compliance Status:	Compliant
WDC Reference:	A657890

Reporting Period:	April 2023
Compliance Status:	Compliant
WDC Reference:	A663309

Reporting Period:	Мау 2023
Compliance Status:	Compliant
WDC Reference:	A669583

Reporting Period:	June 2023
Compliance Status:	Compliant
WDC Reference:	A675771

2. AUTH117290.01.01 – Piopio Wastewater Treatment Plant Condition 26 (Discharge) Report Due: Monthly

Activity Description	Discharge up to 135.4 cubic metres of treated municipal sewage in any 24-hour period from the Piopio Wastewater Treatment System to the Mokau River.
Reporting Period:	March 2023
Compliance Status:	Compliant
WDC Reference:	A657906

Reporting Period:	April 2023
Compliance Status:	Compliant
WDC Reference:	A662863

Reporting Period:	May 2023
Compliance Status:	Compliant
WDC Reference:	A669544

Reporting Period:	June 2023
Compliance Status:	Compliant
WDC Reference:	A673341

3. AUTH101753.01.01 – Te Kuiti Landfill Condition 11 (Leachate Monitoring) Report Due: Quarterly

Activity Description	Place up to 232,000 tonnes of municipal solid waste onto or into land, in the Rangitoto Quarry Landfill, William Street, Te Kuiti.
Reporting Period:	January to March 2023
Compliance Status:	Compliant
WDC Reference:	A663322

AUTH112639.01.01 – Te Kuiti Wastewater Treatment Plant – Discharge Conditions 7, 17, 21 & 30 Report Due: Quarterly

Activity Description	To discharge treated wastewater to the Mangaokewa Stream from the Te Kuiti Wastewater Treatment Plant.
Reporting Period:	January – March 2023
Compliance Status:	Compliant
WDC Reference:	A652977

Activity Description	To discharge treated wastewater to the Mangaokewa Stream from the Te Kuiti Wastewater Treatment Plant.
Reporting Period:	April – June 2023
Compliance Status:	Compliant
WDC Reference:	A671207

5. AUTH124718.01.01 – Te Kuiti Landfill – Stormwater Monitoring (SW2) Conditions 7 and 14 Report Due: Quarterly

Activity Description	Discharge leachate from a sanitary landfill into ground.
Reporting Period:	January – March 2023
Compliance Status:	Compliant
WDC Reference:	A658869

AUTH107477.01.01 – Piopio Water Treatment Plant – Surface Water Take Conditions 5, 6, 7 & 9 Report Due: Semi – Annually

Activity Description	Take up to 165,929 cubic metres per year of water from Kuratahi Stream for municipal water supply purposes.
Reporting Period:	July – December 2022
Compliance Status:	Non – Compliant: On several instances, the daily water take was exceeded during the last 2 months of 2022 due to technical issues within the plant.
	Compliant – The annual water takes from January to December 2022 had not exceeded the 165,929 cubic metres per year consent limit.
WDC Reference:	A662786

Reporting Period:	January – June 2023
Compliance Status:	Non – Compliant: Daily water take limit was exceeded mostly during this reporting period. These exceedances were due to technical issues that were encountered within the plant.
WDC Reference:	A673322

7. AUTH118813.01.01 – Maniaiti /Benneydale Wastewater Treatment Plant Discharge

Conditions 7, 9, 16, 21 & 23 Report due: Semi - Annually

Activity Description	Discharge up to 85 cubic metres per day of treated municipal wastewater onto land on a seasonal basis or discharge to the Mangapehi Stream.
Reporting Period:	January- June 2023
Compliance Status:	Compliant
WDC Reference:	A673549

AUTH107478.01.02 – Piopio Water Treatment Plant – Backwash Discharge Conditions 7,9, 14, 15 & 16 Report Due: Semi – Annually

Activity Description	Discharge up to 8 cubic metres of filter backwash water and waste over a 4-minute period twice a week to the Kuratahi Stream in association with the operation of a municipal water supply.
Reporting Period:	November 2022 to April 2023
Compliance Status:	Compliant
WDC Reference:	A664385

9. AUTH133317.01.01 – Te Kuiti Water Treatment Plant – Water Take Conditions 5, 6, 10 and 11 Report Due: Semi – Annually

Activity Description	To take water from the Mangaokewa Stream for domestic and municipal water supply purposes.
Reporting Period:	January to June 2023
Compliance Status:	Compliant
WDC Reference:	A673522

10. AUTH117945.01.01 – Benneydale / Maniati Water Treatment Plant Backwash Discharge Condition 3

Report Due: Semi – Annually

Activity Description	Discharge up to 5 cubic metres per day of filter backwash into an unnamed tributary of the Mangapehi Stream.
Reporting Period:	October 2022 to April 2023
Compliance Status:	Compliant
WDC Reference:	A662259

AUTH116274.01.01 – Maniaiti / Benneydale Water Treatment Plant Groundwater Take Conditions 2, 3, 4 and 7

Report Due: Annually

Activity Description	Take up to 180 cubic metres per day of groundwater at a rate of 3.3 litres per second for Benneydale municipal supply purposes.
Reporting Period:	June 2022 – May 2023
Compliance Status:	Compliant
WDC Reference:	A667464

12. AUTH118813.01.01 – Maniaiti / Benneydale WWTP Discharge Condition 26 Report Due: Annually

Activity Description	Discharge up to 85 cubic metres per day of treated municipal wastewater on to land on a seasonal basis or discharge to the Mangapehi Stream.
Reporting Period:	January – December 2022
Compliance Status:	Compliant
WDC Reference:	A652978

78

Suggested Resolution

The Progress Report, WDC Resource Consents – Compliance Monitoring, be received.

StRam

SHYAMAL RAM GENERAL MANAGER – INFRASTRUCTURE SERVICES

3 August 2023